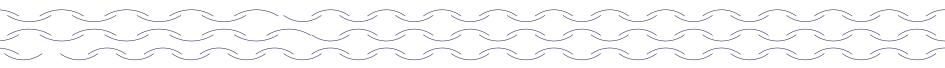


Your Window into Luxury





CHAIRMAN'S NOTE



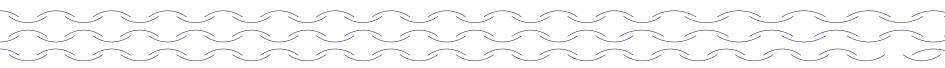
Mohammed Hussain Alshaali Chairman Gulf Craft was born in 1982 out of a love for the sea, a passion for building and a firm belief that the success of the Emirates should be based around productive industry – three key pillars that still support what the company does three decades since we first began.

35 years is a long time, and as the Emirates has undergone a sea change in terms of progress, prosperity and prominence on a global stage, we are privileged to have been both a witness to this transformation and a fellow traveler – growing from a humble Emirates based boat builder to a globally respected shipyard with a presence in more than 40 countries worldwide.

Over the years, we have measured our success on the continued confidence and loyalty of our customers and business partners and our ability to maintain a 100% delivery track record – successfully delivering more than 9,000 craft since we first began, across a spectrum that ranges from family fishing boats to the most luxurious superyachts.

The Majesty Yachts brand is in many ways Gulf Craft's flagship brand – representing the epitome of our engineering and design sophistication, our ability to translate our clients' vision into luxurious reality and our ambitions to build bigger and better yachts in the years to come.

 $\overline{\mathbf{n}}$



LOOKING AHEAD



Erwin Bamps Chief Executive Officer

As a company, Gulf Craft finds itself in a very fortuitous position – both in time and space.

Celebrating 35 years is a good period to acknowledge the company's growth and success over the past three decades but it is also the perfect time to look ahead to what is to come.

Geographically, Gulf Craft is positioned in a very strategic location – close enough to the traditional yacht markets of Europe and poised on the very edge of fast-growing Asia.

With the launch of the Majesty 155, Gulf Craft has proven its capabilities – in terms of innovation and ability to both anticipate and deliver what the global market wants in size and sophistication.

Gulf Craft continues to invest in equipment capable of handling larger and more technically challenging builds and skilled workmanship capable of meeting more demanding requests, proving Gulf Craft's long-term confidence in the global superyacht market and our own position within it.



Gulf Craft is favored in both regional and international markets

COMPANY HISTORY

In 1982 Mohammed Hussein Alshaali along with his brothers Abdullah and Jamal, and Dr. Mohammed Hamdan, their long-standing friend, established Gulf Craft in the United Arab Emirates – driven by an entrepreneurial spirit, a love for the sea and a firm belief that the long-term success of the nation lay in the manufacturing industry.

Under Alshaali's guidance, Gulf Craft has grown from being a manufacturer of small pleasure craft in 1982, to a yacht manufacturer in 1991 and a globally respected builder of superyachts since 2000.

Gulf Craft is a major manufacturer of luxury yachts and fiberglass boats and one of the world's top 10 superyacht builders (as listed in the 2014 Global Order Book). Gulf Craft, an award-winning shipyard, has built a distinguished reputation as a manufacturer of a wide diversity of vessels, ranging from fishing and family boats of 27 feet to sport cruises and semi-customized luxury superyachts of up to 155 feet.

With an annual production capacity of around 400 craft and expertise built over three decades in the business, Gulf Craft has a presence in all boating markets globally through its Majesty Yachts, Oryx and Silvercraft brands. In addition, Gulf Craft provides worldwide maintenance and re-fit services as well as advisory on all aspects of boat ownership. Gulf Craft is recognized in the marine manufacturing industry for its reliability, innovative design layouts, contemporary and elegant exterior styling – favored in both regional and international markets. An extensive network of international dealers represents the company in diversified markets – from Europe to Australia. Exhibiting at leading international boat shows keeps Gulf Craft's brands and superior product range at the forefront of market attention.







TIMELINE

1982



With a modest 218,000 square foot facility in Ajman, UAE, Gulf Craft starts producing 14 foot runabouts for the local market.



1997

Launch of the Majesty 86.



2001

Gulf Craft's largest manufacturing facility opens in Umm Al Ouwain in the Middle East, complete with 150 ton travel lift and launching bay. Launch of the Millenium 118, Gulf Craft's first superyacht over 30m.



1992

The Adora 53, the first complex yacht to be built by Gulf Craft is launched. This craft would remain one of the most desirable and popular yacht models in the Middle East for years to come.



2000

A new 100,000 square foot facility producing top-quality yachts, pleasure boats, and rapid transport vessels is launched in the Maldives.

2003

Building on the success of milestone projects like the Majesty 86 and Millenium 118, Gulf Craft launched the brand and product range Majesty Yachts in an ambitious drive to develop the region's first full line-up of luxury yachts.



2006

Gulf Craft introduces the Oryx product line to fill an existing gap between large yachts and small pleasure craft. Specializing in sport yachts and open cruisers, it gains recognition among a younger target market.





2012

Gulf Craft launches its largest superyacht ever built – the Majesty 135 – further solidifying the company's position as a major player in the prestigious global superyacht market.



2015

Gulf Craft launches its present-day flagship Majesty 155, showing customer confidence in the yard's products.



Catering to an evergrowing demand for long-range, fuel efficient yachts, Gulf Craft introduced the Nomad Yachts brand.

2015 - Won "Best Asian Built Yacht" for the Majesty 122 in Hong Kong during the Asian Boating Awards

SILVERCRAFT

family and fishing boats.

Born from the 27 years boat

building experience, the Sil-

vercraft range is established to represent Gulf Craft's wide

and diverse range of smaller

2008

2011

Gulf Craft launches the Gulf 95 Exp at the Dubai International Boat Show – presenting a new approach to explorer yacht design that maximizes onboard living space and comfort.

2014

Gulf Craft has clinched a top 10 ranking among the world superyacht-building shipyards, according to the Boat International Global Order book report.

Majesty 105 was announced as a finalist of The World Superyacht Awards 2014

2016

Gulf Craft won "Ouality & Value Award" for the Majesty 122 at the World Superyacht Awards

Launching of the Majesty 110 and Majesty 90 at the Dubai International Boat Show





Emirates-based builder, Gulf Craft enters the world of megayachts revealing two new design concepts Majesty 200 and Majesty 175 at the 2016 Monaco Yacht Show. Each yacht is an individual project, finished uniquely to match the desires of <u>its o</u>wner

PRO-MASTER

HOLZHER

HOLZHER

-B

۵

C - D

Gulf



At Gulf Craft we believe each yacht we build is unique – an individual and complex exercise in engineering, design and craftsmanship; which is why we prefer the term yacht builders rather than yacht producers. Our shipyard does not resemble a production line – each yacht is an individual project, finished uniquely to match the desires of its owner.

Our yachts are developed using detailed computer modeling and using the latest technologies such as CNC and waterjet, but the human hand still lends the final touches and it is the human eye that grants the final seal of approval after the industrial tests and standards are stamped. We value craftsmanship and it is a skill we have nurtured for over three decades.

Gulf Craft, the world's innovative builder of luxury yachts and leisure boats, has served the aspirations of passionate seafarers for more than three decades. The award-winning manufacturer is one of the world's leading superyacht shipyards, a merit it has achieved through continuous investment in research and development.

Founded in the Emirates in 1982, Gulf Craft continues to redefine the on-water living experience with its wide variety of premium craft, ranging from 27 feet to 155 feet in length. Deploying advanced technology, powerful engineering, and timeless design, Gulf Craft builds each creation to meet the diverse requirements of its discerning clientele, transforming travel by sea into a journey worth indulging in.

With an expanding portfolio that includes the enchanting Majesty Yachts, the oceangoing Nomad Yachts, Silvercraft fishing boats and family cruisers, and Oryx sport yachts and cruisers, Gulf Craft has built an enduring legacy.









PROFILE Dubai UAE

ľ

مر ال

an)







OPPOSITE Profile & Rear View **ABOVE CLOCKWISE** Fly-Bridge Forward View. Fly-Bridge Helm. Fly-Bridge.





OPPOSITE Main Saloon **ABOVE CLOCKWISE** Main Helm. Dining Area. Settee.







OPPOSITE Owner's Stateroom. **ABOVE CLOCKWISE** Owener's En Suite. Twin Guest Stateroom.



CLOCKWISE Stern. Crew Area. Engine Room.

Ó

TECHNICAL SPECIFICATIONS

Most recent update: February 2016. Please see your dealer to learn about specifications currently being used.

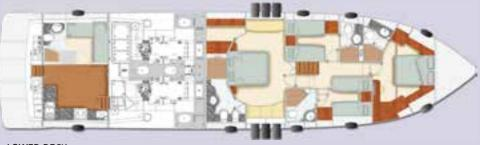
| LENGTH OVERALL | 77 FT (23.50 M) |
|----------------------|------------------------------|
| BEAM | 19 FT 8 IN (6.00 M) |
| DRAFT | 4 FT 1 IN (1.20 M) |
| DISPLACEMENT | 50 T APPROXIMATELY |
| FUEL CAPACITY | 2,000 US GAL (7,570 L) |
| FRESH WATER CAPACITY | 300 US GAL (1,140 L) |
| BLACK WATER CAPACITY | 75 US GAL (280 L) |
| GREY WATER CAPACITY | 75 US GAL (280 L) |
| GENERATOR | 33 KW, 50 HZ |
| ENGINE | 2 X 1,600 HP 2 X 1,550 HP |



FLY-BRIDGE



MAIN DECK



LOWER DECK

Please note this is the technical specifications of Majesty 77. Gulf Craft reserves the right to add, modify or delete specifications and features at any time as part of our continuous product improvement programme.

The layouts shown are some of the possible options and do not necessarily correspond to the standard version.

23

Ô

Please note this is the technical specifications of Majesty 77. Gulf Craft reserves the right to add, modify or delete specifications and features at any time as part of our continuous . LED lighting around side deck. product improvement programme.

SPECIFICATIONS OVERVIEW

- Power assisted electro hydraulic steering system.
- Bow thruster 15HP, 24VDC. • Stern thruster 13HP, 24VDC
- (optional) 24V DC and 380/220VAC electrical
- system 3-Phase shore power dockside con-
- nection (100Amp) with 25M length cable
- Generator 33KW, 380/220V, 50 Hz.
- Anchor 50kg with chain diameter
- 12 mm, length 100mt. Electric Anchor winch with dual
- stations controls. Dual station electric Trim tabs controls with gauges.
- Dual station Autopilot.
- Dual station VHF Radio.
- Search light with dual station controls
- Stainless steel framed Saloon door. Chilled water air conditioning
- system with capacity 148,000 BTU. Full height refrigerator in galley.
- Fly-Bridge electric Barbeque.
- Fly-Bridge wet bar including sink.
- Fly-Bridge Refrigerator.
- Fly-Bridge upholstered sofa seats,
- table Electric quiet flush toilets.
- Saloon and Owner room LCD TV /
- DVD Home theater system. Stainless steel Transom doors with
- signage 77.
- Stainless steel railings.
- Hot and cold water transom shower
- Fresh water deck wash connections at aft swim platform and forward area
- Full length transom platform with tender storage facilities
- 6 x Stainless steel deck cleats two on aft cockpit, two on bow and two on mid ship.
- 4 x Hawser pipes, two on aft cockpit and two on forward.
- 2 x Propellers, 5- bladed, AB2
- materia
- 2 x Duplex steel tail shafts. • Full length transom platform with
- tender storage facilities. Pressurized hot and cold water
- system Water maker capacity140lts/h,
- 220/240V, 50Hz (optional).
- Electric water heater capacity 50 Liters

MAJESTY YACHT COLLECTION 24

Fixed fire extinguishing system in engine room.

- Stainless steel framed port holes with clear safety glass.
- Marble flooring and counter top in kitchens and bath rooms (optional) Crane 400 Kg capacity (optional).
- Camera monitoring system (optional)
- Port Starboard side capstans at rear deck (optional).
- Sun top with canvas (optional).
- Life raft 8 persons (optional).
- Teak decking on Fly-Bridge and gunnel area (optional).
- Passerella (optional). Under water lights (optional).

CONSTRUCTION

- Hand laid-up unidirectional fiberglass with Balsa fills cored hull, deck and fly-bridge.
- Solid fiberglass laminates keel and
- chines High performance UV resistant
- exterior gelcoat. Foam core reinforced stringer
- system
- Vacuum infusion divinycell foam sheet main bulkheads
- All materials used in the construction are approved marine quality.
- · Basic hull color: white

DECK FITTINGS

- Electric anchor winch with fore deck, main helm and fly-bridge helm controls
- Stainless steel bow roller for anchor launch and retrieve
- Anchor 50kg with chain 12 mm diameter, 100mt length.
- Deck hatch access to chain locker.
- Stainless steel hand rails.
- Foredeck hatch to VIP room.
- Full set of navigation lights.
- Search light with dual station controls
- Double trumpet electric horn.
- Black tank over board discharge on side deck
- Fuel and water fillers on side.
- Sun bed recess at forward area. 6 x Mooring cleats at two on
- forward, two on aft cockpit and two on amidships.
- Stainless steel guard rails.
- Port and Starboard side windows. Full drop pilot side windows (port and starboard side)
- Front wind screen. Wind screen wipers with fresh

- water wash system.
- 4 x Hawser pipes at two on aft cockpit and two on forward area.
- Search light with dual station controls
 - Port and STBD engine, warning, diagnostic, shutdown and ignition controls.

Magnetic compass.

displays.

Trim tab gauge.

Rudder angle gauge.

Bow thruster control.

Auto pilot display unit.

Navigation display.

Gauge light switch.

Anchor winch switch.

INTERIOR SPECIFICATIONS

Stainless steel framed sliding door

Port and Star board side sofa

· Windows with curtains.

LED decorative lighting.

Lighting switches and AC sockets.

Veneer/Leather/Fabric wall panels.

Cabinets with doors and drawers.

Lockable water tight side panto-

Lighting switches and AC sockets.

Veneer/Leather/Fabric wall panels.

· Air conditioning with control

· Corian counter top (Marble

hot cold water supply.

Bottle and glass stowage.

Windows with curtains.

Stainless steel railings.

"U" shaped sofa seat.

LED lighting to steps.

Architectural lighting.

· Stairs to lower deck cabins.

Lighting switches and sockets.

Air conditioning with control

Stainless steel sink and tap with

Cabinets with doors and drawers.

Storage locker and drawer

Side windows with curtains.

graph door to side deck.

Air conditioning with control

Architectural lighting.

Search light switch.

MAIN DECK SALOON

Trim tab switch.

Horn switch.

VHF hand set.

to cockpit

Coffee tables.

S.S. Railings.

seats.

TV table.

switch.

Fitted carpet

DINING AREA

Dining table.

8 x Dining chairs.

Wooden flooring.

switch

PANTRY

optional)

Refrigerator

· Microwave oven.

Coffee maker.

Ice maker.

Table.

Architectural lighting.

Steps to dining area.

Stern thruster control (optional).

Engine throttle

Port and Starboard engines

switch.

controls

switch.

displays.

Trim tab gauge.

Veneer/Leather/Fabric wall panels.

LOWER HELM POSITION

Steering wheel.

· Lower helm instruments and

Engine room exhaust fan control

Bilge alarm switch panel.

Navigation display unit.

Magnetic compass.

Rudder angle gauge.

HMI Alarm system.

Auto pilot.

Engine throttle

tion controls.

Trim tab switches.

Anchor winch switch.

Bilge pump switches.

Navigation switches of horn,

anchor light, navigation light,

pilot house light, gauge light.

Forward search light switch.

Search light selector switch.

Pilot house A/C unit control

Hydraulic steering switch panel.

Port and STBD side chillers

Teak floor steps to lower cabins.

Upper deck AC and DC distribution

Lower deck AC and DC distribution

Fire hydrant valve with hose reel

· Lighting switches and AC sockets.

Veneer/Fabric/Leather wall panels.

Full beam cabin with triple vertical

Large double bed with mattress,

Shelves with stainless steel railing.

Port and Starboard side wardrobe

pillows and bedspread.

Bed side tables with shelves.

portholes each side (one opening).

Stainless steel hand rail.

Steps to owner's room.

control switch.

switch

CORRIDOR

panels.

panels

Fitted carpet.

and nozzle.

OWNER'S CABIN

with shelves

Refrigerator.

Reading lights.

· Storage under the bed.

Portholes with curtains.

Architectural lighting.

LED rope lighting under the bed.

Sofa seat.

• Desk.

Stool.

LED lighting to steps.

Architectural lighting.

Port and Starboard engines

Sliding window control switch.

Wind shield wiper controls.

Bow thruster control switch.

Port and STBD engine warning,

diagnostic, shutdown and igni-

Lighting switches and AC sockets.

Entrance door to dressing room.

Veneer/Fabric/Leather wall panels.

2 x Wash basins and taps with hot

Air conditioning with control

• Entrance door to ensuite.

OWNER'S BATHROOM

· Corian counter top (Marble

and cold water supply.

Port hole with blinds.

Storage lockers and drawers.

Mirror side storage locker with

Complete set of sanitary acces-

Marble flooring (optional).

Glass doors to shower room.

· Hot and cold water shower mixer.

• LED rope lighting in shower room.

Lighting switches and AC sockets.

Lighting switches and AC sockets.

Veneer/Fabric/Leather wall panels.

• 2 x Single beds with mattress,

pillows and bedspreads.

· Port hole with curtain.

Architectural lighting.

LED decorative lighting.

Lighting switches and AC sockets.

Veneer/Fabric/Leather wall panels.

Air conditioning with control

PORT GUEST BATHROOM

Corian counter top (Marble

cold water supply.

• Wash basin and tap with hot and

Hot and cold water shower mixer.

Glass door to shower room.

Complete set of sanitary acces-

sories (Tooth brush holder, soap

holder, brush holder, towel hook

Porthole with Blinds.

sories (Tooth brush holder, soap

holder, brush holder, towel hook

switch.

Fitted carpet.

optional).

shelves.

Extractor fan.

· Electric toilet.

and towel rail).

Architectural lighting.

DRESSING ROOM

Shelves

Wardrobe.

Fitted carpet.

Drawers for storage.

Full height mirror.

Architectural lighting.

PORT GUEST CABIN

Bed side table.

Drawer to bed.

Reading lights.

Wardrobe.

switch.

Fitted carpet.

optional).

Electric toilet

Sky shower.

Extractor fan.

Sky shower.

Mirrors.

Bidet.

AFT COCKPIT

- · Fixed teak table with stainless
- steel bases.
- Upholstered seating. Hot and cold water transom
- shower
- Deck wash outlet.
- Storage within aft seat moulding.
- 3-Phase, 380VAC, 100Amp Shore power inlet cable.
- Lockable water tight entrance door to crew cabin.
- Self draining.
- Cockpit ceiling lights.
- Stainless steel handrails.
- Integral stairway to Fly-Bridge. S.S Transom doors leading to
- swim platform.
- · Steps down to bathing platform. Hydraulic swim ladder.
- Locker with engine room fixed fire extinguisher pull-out pin cable, Port and STBD side fire dampers pull-out pin cable, Fuel shut off valve pull-out pin cable, Fire pump
- ON/OFF switch, Engine room exhaust emergency stop switch. Locker with isolation switches of machinery batteries, house batteries and house/engine interconnection switch, house/machinery
- interconnection switch Locker with fire hydrant valve, fire hose reel and nozzle.
- Locker on port and starboard side for mooring rope storage.
- LED lighting to fly-bridge staircase.
- Stainless steel framed sliding door to main saloon.
- Port and Starboard side capstans at rear deck (optional).

Sink and tap with hot and cold water

Upholstered exterior sofa seats and

FLY-BRIDGE

supply

Wet bar

table.

Refrigerator.

Electric Barbeque.

Stairway from aft cockpit.

Upholstered helm seat.

• Wind deflector screen.

FRP Radar arch.

Self draining.

controls

Steering wheel.

S.S Life rings stand.

FLY-BRIDGE HELM

Stainless steel handrails.

Stainless steel Mast stand.

Sun top with canvas (optional).

Lighting on underside of radar arch.

Fly-Bridge helm instruments and

Storage under the sofa seats.

Navigation equipments.

- and towel rail)
- Mirror.
- Storage locker and shelves.
- Marble flooring (optional).
- Architectural lighting.
- LED decorative lighting.
- · Lighting switches and AC sockets.

STARBOARD GUEST CABIN

- 2 x Single beds with mattress, pillows and bedspreads.
- Bed side table.
- Wardrobe.
- Port hole with curtain.
- LED decorative lighting.
- Reading lights.
- Architectural lighting.
- Lighting switches and AC sockets.
 Air conditioning with control switch.
- Veneer/Fabric/Leather wall panels.
- Fitted carpet.
- Entrance door to ensuite.

STARBOARD GUEST BATHROOM

- Corian counter top (Marble optional).
- Wash basin and tap with hot and cold water supply.
- Electric toilet.
- Hot and cold water shower mixer.
- Sky shower.
- Extractor fan.
- Glass door to shower room.
- Porthole with Blinds.
- Complete set of sanitary accessories (Tooth brush holder, soap holder, brush holder, towel hook and towel rail).
- Mirror.
- Storage locker and shelves.
- Marble flooring (optional).
- LED decorative lighting.
- Architectural lighting.
- Lighting switches and AC sockets.
- Veneer/Fabric/Leather wall panels.
- Fitted carpet.
 Entrance door to ensuite
- entrance door to ensuite

VIP GUEST CABIN

- Large double bed with mattress, pillows and bedspreads.
- Bed side tables.
 Deck hatch with fly screen and
- blind.
 Port and Star board side wardrobe.
- Fort and star board side wardrobe
 Shelves.
- Desk and stool.
- Drawer to bed.
- Portholes with curtains.
- Storage space under the bed.
- LED decorative lighting.
 Reading lights.
- Architectural lighting.
- Lighting switches and AC sockets.
- Air conditioning with control switch.
- Veneer/Fabric/Leather wall panels.
- Fitted carpet.
- Entrance door to ensuite.

VIP GUEST BATHROOM

- Corian counter top (Marble optional).
- Wash basin and tap with hot and

- cold water supply.
- Electric toilet.
- Hot and cold water shower mixer.
- Sky shower.
- Extractor fan.
- Glass door to shower room.
- Complete set of sanitary accessories
 (Tooth brush holder, soap holder,
 brush holder, towel hook and towel

CREW AND CAPTAIN

CABIN BATH ROOM

Corian counter top

water supply.

Storage locker.

Electric toilet.

Extractor fan

Sky shower.

Mirror

· Mirrors to doors.

• S.S. Sink and tap with hot and cold

• Hot and cold water shower mixer.

cessories (Tooth brush holder,

Soap holder, Paper holder, Brush

holder, Towel rail, Towel hook).

Lighting switches and AC sockets.

2 x Main engines (1550 HP, 2300

Under water exhaust system with

· Complete set of sanitary ac-

Port hole with curtain.

Architectural lighting.

• 1 x Generator (33KW).

bypass to transom.

Air conditioning chillers.

Chillers control panels.

Sea water and chiller water

· Portable fire extinguishers.

Intakes for air circulation.

• Fixed fire extinguishers system.

3 x Bilge pumps (each capacity

· Oil exchange system for engines/

Flexible mountings for engines.

Sea water cooling system for

Temperature sensors on water

Lighting switches and AC sockets.

Lockable water/gas tight door.

Tank sentry monitoring panels.

of engine room are completely

380/220V, 3-phase, 50Hz electrical

Main power supplied by generator

2 x12V, 200Amp Batteries for Port

2 x 12V, 200Amp Batteries for Stbd

2 x 12V, 200Amp Batteries for

2 x 12V, 200Amp Batteries for

33Kw, 50Hz, 380/220V.

(100Amp) with cable.

side engine.

engine.

House

3-phase dockside connection

insulated with sound proofing and

Ceiling, sides and bulkheads

heat insulated materials.

ELECTRICAL SYSTEM

system.

generators and engines.

FRP exhaust mufflers.

FRP non skid flooring.

Fresh water out lets.

Main electrical panels.

Ventilation openings are equipped

Vinvl flooring.

ENGINE ROOM

RPM)

pumps.

2000GPH)

Exhaust fan.

generators.

with fire flaps.

Siren.

Fire hell

iackets

Machinery.

Generator

• 2 x 12V, 100 Amp Batteries for

Port and Stbd engines battery

Batteries are charged by three

- 80Amp, 24V Battery charger for

for house and machinery battery

equipped with magnetic contac-

tors, overload protections and

short circuit protections and

· Outgoing circuits protected by

Secondary distribution panels are

= 100Amp, 24V Battery charger

Main switch board system

banks interconnection.

battery chargers.

engines batteries.

polarity indication.

circuit breakers.

Main deck (stair case).

Lower deck (passage).

Tank sensors for all tanks.

220V AC Power outlets in all

ENTERTAINMENT SYSTEM

- 40" LCD TV (Sony) – 01no.

Life style 48 Series) – 01no.

- 32" LCD TV (Sonv) - 01no.

Life style 38 Series) -01no.

- Ceiling speakers (Bose) - 02no.

- Ceiling speakers (Bose) - 02no.

STBD GUEST CABIN (OPTIONAL)

POWER AND DRIVE SYSTEMS

Power assisted electro hydraulic

Bow thruster 15HP with dual sta-

Direct shaft drive through tunnel.

2x Propellers, 5-bladed, AB2 mate-

Seawater strainers for main engines.

Cathodic protection provided by

Stern thruster 13HP with dual

station controls (optional).

2 x Bronze P-brackets.

• 2 x Stainless steel shafts.

• 2 x Hydraulic trim tabs.

2 x Bronze Rudders.

PORT GUEST CABIN: (optional)

Satellite receiver (Humax) – 01no.

DVD Home theater system (Bose,

- Satellite receiver (Humax) - 01no.

DVD Home theater system (Bose,

All sea cocks under the water line

placed at:

cabins.

are grounded.

MAIN SALOON

OWNER CABIN

AFT COCKPIT

FLY-BRIDGE

LCD TV.

LCD TV.

- Satellite receiver

- Satellite receiver.

- Satellite receiver.

steering system.

tion controls.

rial.

VIP CABIN (OPTIONAL)

charger.

cross bonded zinc anodes

FIRE EXTINGUISHING YSTEM

Fixed fire extinguisher in engine

cockpit.

use in all cabins.

Port side guest room.

STBD side guest room.

• 1 x Mechanical pump for fire

Fire hydrant valves with hose reel

Owner's room

Main console.

Captain cabin.

* Engine room.

- Fly-Bridge.

purpose.

Galley.

and nozzles at:

BILGE SYSTEM

(2000 GPH) at

- Corridor – 01

FUEL SYSTEM

(7600 Liters).

side decks.

tor and engines.

of stainless steel.

and generators.

(1140 liters).

FRESH WATER SYSTEM

numn

875 US Gallons

system.

Lower deck (corridor).

Aft cockpit (starboard side).

Bilge water high level alarm

• Automatic bilge pumps to be fitted

in all water tight compartments

with automatic float switches.

Automatic electric Bilge pumps

Bow thruster hatch – 01no.

Rudder compartment - 01no.

Total Fuel capacity 2000 US Gallons

Port side fuel tanks each capacity

Day tank capacity 250 US Gallons.

Starboard side fuel tanks each

capacity 875 US Gallons.

Fuel gauges in engine room.

Fuel fillers on port and starboard

High capacity fuel filters for genera-

· Manual fuel shutoff valve with pull-

out pin cable fitted at aft cockpit.

Interconnection fuel lines are made

Isolation valves to fuel manifold.

Manual and electric oil change

· All tanks provided with manhole

nection pipes to manifold.

covers, ventilation pipes and con-

Manual and electric pump lubricat-

ing oil change system for engines

Water tank capacity 300 US Gallons

25

Pressurized hot and cold water

Owner's room - 02no.

Engine room – 03no.

Crew cabin – 01no.

Galley.
 Crew cabin

VIP room.

room connected with pull cable to

Hand operated portable fire extin-

guishers installed for immediate

system.

accumulator

accumulator.

switch panel.

engine room.

tank to manifold

SYSTEM

Gallons

24VDC

side deck.

1-phase.

nhase

all cabins.

MISCELLANEOUS

Fenders-06no.

Tool kit-01no.

First Aid kit-01no

Fire blanket-01no.

Boat hooks-02no.

Life jackets – 08no.

Owner's manuals.

Yacht documents

MAJESTY YACHT COLLECTION

Life rings-02no.

• 14mm Rope 100 feet.

flexible hoses

heater for hot water.

• 1 x 24VDC Fresh water pump and

1 x 220VAC Fresh water pump and

• 1 x Water heater capacity 50Liters.

Water heated by 220V immersion

Pump circuit breaker at main

Water level monitoring panel in

• Water fillers on side deck.

26mm Geberit Mepla piping

throughout supplying all outlets.

32mm Geberit Mepla piping from

Dock connection for shore water

with pressure regulator.

supply on aft swimming platform

Fresh water deck wash connection at

aft swim platform and forward area.

BLACK WATER AND GREY WATER

Black water tank capacity 75 US

Grey water tank capacity 75 US

(284 Liters).

and Crew cabin with capacity 20 US

Separate grey water tank for Galley

Automatic/Manual control system

Black and Grey water pumps.

Black and Grey water pumps on

toring panel in engine room.

Black tank overboard discharge on

Manifold system for black water.

All plumbing lines are PVC and

Electric tank sensors for tanks

AIR CONDITIONING SYSTEM

Chilled water air conditioning

All compressors on 220VAC,

All air handlers on 220VAC, 1-

• 2 x Sea water pumps for chillers.

Plumbing lines are well insulated.

· Air conditioning control switches in

Plumbing lines are PVC pipes.

2 x chiller water pumps.

system with capacity 148000 BTU.

Gallons (284Liters)

Gallons (75 Liters).

Electric Tecma toilets.Black and Grey water tank moni-

- rail). • Mirror
- Storage locker and shelves.
- Marble flooring (optional).
- LED decorative lighting.
- Architectural lighting.
- Lighting switches and AC sockets.

GALLEY

- Corian counter top
- S.S Sink and tap with hot and cold
- water supply.
- Storage lockers and drawers.
- Overhead lockers.
- Full height refrigerator.
 4 Burner hot plate.
- 4 Burner not
 Hob rail.
- Hop rail.
 Microwave oven
- Microwave o
 Dish washer.
- Cooker hood
- Washing machine.
- Oven.
- Cupboard with corian top.
- Stairs to main saloon.
- Lockable water tight door leading to
- swim platform. • Lockable water/gas tight door to
- engine room.
 Port hole with blinds
- Steps to swim platform.
- Architectural lighting.
- Lighting switches and
- sockets.

AC

- Air conditioning with control switch.
- Veneer wall panels.
- Entrance door to captain room.
- Entrance door to crew room.
- Vinyl flooring.

CREW CABIN

 2 x Single bunk beds with mattress, pillows and bedspreads.

Lighting switches and AC sockets.

· Air conditioning with control switch.

Veneer/Fabric/Leather wall panels.

2 x Single bunk beds with mattress,

· Air conditioning with control switch.

Lighting switches and AC sockets.

Veneer/Fabric/Leather wall panels.

pillows and bedspreads.

· Wardrobe with shelves.

Entrance door to toilet

Reading lights.
Architectural lighting.

Vinyl flooring.

Storage space under the bed.

Port hole with curtains.Entrance door to toilet.

Architectural lighting.

· Wardrobe with shelves.

Reading lights.

Vinyl flooring.

CAPTAIN ROOM

GULF CRAFT PRODUCT RANGE





ABOVE Majesty 155

SUPERYACHT COLLECTION 101 - 155

Gulf Craft launched its range of luxury fly-bridge yachts under the name of Majesty Yachts in 2004, and today features an innovative and extensive yacht range from 101 feet to 155 feet.

Majesty Yachts relies on a in-house design team, as well as on Dutch, Italian, British and Australian designers, catering to diverse global tastes in exterior styling and interior design. The Majesty Yachts team combines technical know-how, practical experience, and decades of steady investment to deliver personalized luxury without the price premium.





ABOVE Nomad 65

The Nomad Yachts is the latest masterpiece created by Gulf Craft. The brand Nomad Yachts was first introduced to the world in 2015 at the Dubai International Boat Show. Although a young brand, the Nomad Yachts has quickly witnessed international success when in the month following its premiere, it was debuted in Europe, Africa and Asia. The brand new line of yachts is designed for serious boating enthusiasts who are looking to take their passion onto the high seas.



SILNER CRAFT



ABOVE Silvercraft 36 HT





ABOVE Oryx 42

Year after year, we're striving to exceed our customers' expectations. That's why we created the new Silvercraft fishing boats and family cruises. Continuing the Gulf Craft reputation for constant innovation and superior standard of quality, the Silvercraft range combines advanced hull designs, superior performance and evolving styles.

With the company founders being seasoned seafarers themselves, every new boat type is carefully designed and rigorously tested before introduction to the market. The strive for application of the latest technologies and to meet the design requirements of our customers spread all over the globe, is forcing a constant rejuvenation and rethinking of the production process, our products and services, manifesting itself in our everimproving product quality, trying to redefine powerboating every single day.

In 2006 Gulf Craft introduced the Oryx sport yachts and cruisers – the sea-borne equivalent of an elite sports car – that became an instant hit within weeks of its launch. Today the Oryx has evolved into a range of high-performance sport yachts and cruisers of different sizes that are exported worldwide.

Always innovative, the Oryx range continues to offer outstanding value-for-money and uncompromising on water performance for the growing sports cruiser market.





P.O. Box 666 Sheikh Khalifa Bin Zayed Street, Ajman, United Arab Emirates **T.** +971 6 7406060, **F.** +971 6 7406062, gci@gulfcraftinc.com **www.gulfcraftinc.com**

www.majesty-yachts.com

Printed in Dubai, UAE - 2016 V 05. 2016 L

Pictures in this catalogue may be taken from different vessels of the same type for example purpose only. Performance estimates are given in good faith, but are in no way guaranteed. Dirt on the hull, damage to the propellers, external water and air temperatures and added weight, fuel and water carried can all adversely affect performance. For these and other reasons we can give no performance guarantees. Data and characteristics are not binding: details, colors, descriptions and illustrations are for information purpose only. The drawings and pictures may include specific equipment or modifications which are not part of the standard specifications of the vessel. Standard specifications may be defined differently in different sales territories. Gulf Craft Inc. reserves the right to make any changes in specifications or equipment without prior notice. In case on any inconsistencies between specification sheet, product catalogue and price list, the price list prevails. Customers are recommended to contact one of our sales representatives to reconfirm standard and optional features on the vessels.



V 04. 2016 L