



SUPERYACHT COLLECTION




MAJESTY 122












Dining Area

The striking Majesty 122 is a 37m superyacht that exudes style, class and modernity. This eyecatching superyacht is perfectly designed for relaxing holidays and entertaining thanks to its generous spaces for relaxing, socialising and enjoying a seagoing lifestyle.



Main Deck Lobby



Owner's Stateroom




Owner's En Suite

This sleek superyacht features a owner's stateroom, two double staterooms and two twin staterooms, which can accommodate up to 12 guests and five crew members.





Top . Twin Guest Stateroom | Bottom . Double Guest En Suite



Raised Wheelhouse




Galley

Lower Deck Lobby

97

The Majesty 122 uses sophisticated technology throughout to ensure that every operation runs smoothly, complete with ultra-modern entertainment systems on every deck.



Balcony

Fly-bridge

The Majesty 122's two decks are made up of an extended balcony and an expansive flybridge that features an elegant and immaculate lounge areas inside and out. Every style detail of the Majesty 122 has been built to the highest quality fittings that have been selected for its interior.

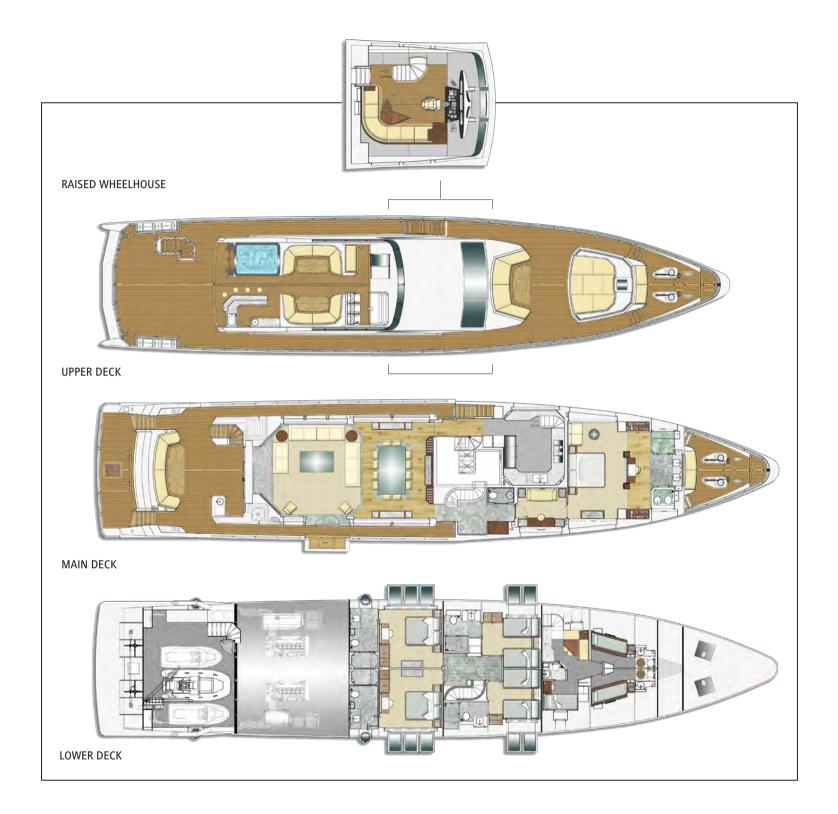


99

Fly-bridge Seating







TECHNICAL SPECIFICATIONS

LENGTH OVERALL	122 FT 4 IN (37.30 M)
BEAM	24 FT 8 IN (7.50 M)
DRAFT	6 FT (1.85 M)
DISPLACEMENT	174 T APPROXIMATELY
FUEL CAPACITY	7,360 US GAL (27,860 L)
FRESH WATER CAPACITY	1,680 US GAL (6,390 L)
BLACK WATER CAPACITY	330 US GAL (1,250 L)
GREY WATER CAPACITY	310 US GAL (1,140 L)
GENERATORS	2 X 55 KW, 50HZ
ENGINES	2 X 2,600 HP
	2 X 1,900 HP

Please note this is the technical specifications of Majesty 122. Gulf Craft reserves the right to add, modify or delete specifications and features at any time as part of our continuous product improvement programme.

103

Please note this is the technical specifications of Majesty 122. Gulf Craft reserves the right to add, modify or delete specifications and features at any time as part of our continuous product improvement programme.

HULL AND SUPERSTRUCTURE CONSTRUCTION

- · Hull : GRP with ATC closed core cell foam applied by the way of vacuum bagging Frames : Closed core cell foam
- Outer skin and inner skin : Solid glass
- Superstructure : Balsa sandwich
 Resin : Isopathalic polyester resin First laver of outer skin with vinvlester
- resin Laminate consisting of quadraxial. tri
- axial and biaxial E-glass for inner and outer skins Hand laid-up unidirectional fiberglass with
- core cell foam vacuum bagging hull Hand laid-up unidirectional fiberglass with balsa fill cored deck and sundeck
- Solid fiberglass laminate keel and chines
 Foam core reinforced stringer system
- Hand laid-up Gurit core cell foam sheet main bulkheads

MOORING

- · 2 x 135 kg capacity galvanized kedge
- 2 x 110 m length, 16 mm diameter galvanized iron stud link chains for
- anchors 2 x hydraulic windlasses
- 2 x stainless steel anchor pockets for anchor launch and retrieve
- 4 x hawser pipes, located on each side in the area:
- 2 x at bow area
- 2 x at aft cockpit
- 8 x stainless steel cleats, located on each side:
- 4 x at bow area
- 2 x at midship 2 x at aft cockpi
- 2 x vertical capstans at aft cockpit

DECK FITTINGS

- bow area, port and starboard side · Water tight door on the port side gunwal
- for access to passage area Water tight door on the starboard side
- gunwale for access to main lobby. Sliding door on the main deck starboard
- side gunwale for balcony · Balcony platform at main deck starboard
- side gunwale. Deck hatch access to chain compartment
- Deck hatch access to enamedompartment
 Deck hatch access to owner's bathroom.
- Fresh water deck wash outlets
- Fuel and water fillers.
- Stainless steel hand rails
- Round shape openable portholes. Rectangular shape fixed windows
- Side windows at main deck.
- · Side windows at wheel house
- Wheel house front windscreen.Wheel house front wind screen. wipers
- with fresh water washing system · Upholstered sofa seats and table at
- forward area Storage within the forward sofa seat
- moulding Lighting around side deck
- · Stair way from port side gunwale to
- bow area

AFT COCKPIT

- Stair way from main deck aft cockpit to sundeck
- · Stainless steel framed sliding door to saloon
- Port and starboard side bulwark doors at aft cockpit
- Water tight door for access to garage Stairway to garage
- Sink and tap with hot and cold water supply
- Ceiling lights

- · Lighting switches and sockets Stainless steel transom doors
- Steps down to swim platform
- Upholstered sofa seats and table

SWIM PLATFORM

Hydraulic swim platform transformer with

Magnetic compass

2 x card readers

Horn switch

panels

2 x navigation displays

Fire alarm system panel

Bow thruster control

Whistle control panel

MSB display
 Wiper control panel

Rudder angle gauge

Steering system panel
Night vision camera control

Bilge pump control switches

instruments and controls

Thurava satellite nhone

Sun deck helm position

2 x navigation displays

Bow thruster control

VHE radio hand set

Rudder angle gauge

Wind display

· Horn switch

Anchor light.

Mast head light.

Wind vane (2).

Fwd search light.

Broad band scanner

12kw/4FT Scanner

12kw/6FT Scanner.

SAT C Antenna (GDS).

Simrad GS10 Antenna

Simrad MX5x575 Antenna.

GMDSS Antenna 1X7 (GDS)

65" Smart full HD LED Television

Home Theater system (Life style 48)

Stainless steel framed sliding door to

Side windows with roman blinds and

· Air conditioning with control switch

Architectural and cabinet lighting.

Lighting switches and AC sockets.

Curtains for main saloon door
Fabric/Leather wall panels.

. Wall cabinets with shelves

(Samsung UA65F8000)

Simrad AIS GPS Antenna (2)

GMDSS Antenna 1X8 (GDS)

Thuraya satellite phone antenna.

Aft search light

Loud hailer.

FM Antenna

SALOON

Series).

cockpit.

Sofa seats

Bar

Coffee table

Mini fridge.

Sofa side tables

Storage locker.

Fitted carpet.Wooden flooring.

pleated blinds.

• Telephone point.

Satellite Receiver

Navitex

Horn

Navigation night vision.

AIS VHE Antenna (3)

Sailor 700 VSAT (GDS)

MAST

Autopilot control display

Platform for Radar and Aerials.

CX 4 MARINE VHE Antenna (4)

Simrad AIS VHF Antenna (3).

· Copper Spike for lightening protection

· Port and starboard engine control panels

Lighting switchesPort and starboard windlass controls

Lighting switches

Steering wheel

Engine throttle

Magnetic compass

Wind display

Search light control panels

Engine room electric fan controls

· Port and starboard windlass control

Stabilizer display panel
 Stabilizer pump select switch panel

Autopilot control display
Alarm monitoring display panel

DINING AREA

• Dining table

Dining chairs.

GALLEY

Hob

Dish washer

Refrigerator

Deep fryer.

Refrigerators (2).

Microwave oven.

Dishwasher

• Vinyl flooring

Extractor fan (Range hood)

Architectural lighting.

Counter lighting.

WHEELHOUSE HELM

Helm seat

controls

displays

controls

nanel

Horn switch

panel

control panels

Engine throttle

Magnetic compass

2 x navigation displays
2 x card readers

Engine room electric fan

Autopilot control display

Alarm monitoring display

Fire alarm system panel

Bow thruster control

control panels

MSB displayWiper control panel

Wind display

Lighting switches

SUNDECK HELM

and controls

Steering wheel

Engine throttle

Magnetic compass

control panels

Lighting switches

VHE radio hand set

• Rudder angle gauge

Autopilot control display

controls

• Wind display

Horn switch

DAY HEAD TOILET

Bow thruster control

2 x navigation displays

· Port and starboard engine

· Port and starboard windlass

Rudder angle gauge

Steering system panel

Thuraya satellite phone

Bilge pump control switches

• Sun deck helm position instruments

Night vision camera control

Whistle control panel

· Port and starboard windlass

Search light control panels Stabilizer display panel

· Stabilizer pump select switch

Air conditioning with control switch.

Lighting switches and AC sockets.
Telephone point.
Windows with pleated blinds.

· Main helm position instruments and

Steering wheel
Port and starboard engine

Port and starboard engine

Freezer.

Cabinets with doors and drawers.
 Fitted carpet.

Air conditioning with control switch.
Architectural lighting.
Lighting switches and AC sockets.

Fabric/Leather wall panels.

Entrance door from dining area.

Stainless steel sink and tap with hot and

Storage lockers and drawers.

Overhead lockers

Corian counter top

cold water supply (2).

Marble counter top.

water supply.

Electric toilet

Extractor fan.

Marble flooring

Sanitary accessories

Architectural lighting

OWNER's STATEROON

I CD TV 46"

Series). • Satellite Receiver.

Bed side tables

Low cabinet.

Sofa seat

blinds.

blinds

EN SUITE

Mirror.

Sky shower.

Shower light.

Extractor fan

GUEST LOBBY

Lighting switches and AC sockets

Home Theater system (Life style 48

Large double bed with drawers &

Desk (with drawers) and stool.

Storage cabinets and drawers.

Fitted carpet.
Stairs down to owners bathroom.

Air conditioning with control switch.Reading and architectural lights.

•Two wash basins and taps with hot and

Lighting switches and AC sockets

Fabric/Leather wall panels

cold water supply.
Storage locker and shelves.

Hot and cold water shower mixed

Lighting switches and AC sockets.

Electrical distribution nanel locker

Entrance door to double guest cabin 1

· Entrance door to double guest cabin 2

Entrance door to twin guest cabin 1

Entrance door to twin guest cabin 2

(STARBOARD SIDE & PORT SIDE)

• 2 x Single beds with drawers &

Entrance door to En Suite.

Fabric/Leather wall panels

Glass door to shower cabin.

Shower light.Lighting switches and AC sockets.

DOUBLE GUEST STATEROOMS (STARBOARD & PORT SIDE)

Sanitary accessories.
Architectural lighting.

mattresses, pillows and bed spread.

· Porthole with roman blinds and pleated

Air conditioning with control switch.

· Wash basin and tap with hot and cold

Reading and architectural lighting.
Lighting switches and AC sockets.

TWIN GUEST STATEROOMS

ICD TV 32"

Satellite Receiver.

Bed side table

Fitted carpet.

Wardrobe

blinds.

EN SUITES

Niche

Mirror

water supply

Storage locker.

Electric toilet.

Sky shower.

Extractor fan.

Bidet & Electric toilet.

Sanitary accessories

Architectural lighting.

Stair case to main deck.

Storage locker.Architectural lighting.

mattress, pillows and bedspread.

Windows with Roman blinds and pleated

· Port holes with roman blinds and pleated

Mirror.

· Wash basin and tap with hot and cold

• ICD TV 32"

Satellite Receiver

Desk and chair.

Wardrobes. Side window come nort hole

pleated blinds

EN SUITES

Mirror

water supply

Storage locker
Electric toilet.

Marble flooring.

Sky shower.

Extractor fan

• LCD TV 22"

spread. Wardrobe

blinds.

Vinvl flooring

CAPTAIN'S CABIN

Satellite Receiver

Seat in shower cabin.

Storm shutter storage

Large double bed with drawers &

mattresses, pillows and bedspread.

Side window with roman blinds and

Air conditioning with control switch.

Reading and architectural lighting.

Wash basin and tap with hot and cold

Lighting switches and AC sockets
 Entrance door to En Suite.

Port hole with pleated blinds.

Sanitary accessories.
 Architectural and vanity lighting.

Shower light.
Lighting switches and AC sockets.

Single bed with mattress, pillows and bed

· Port hole with roman blinds and pleated

Air conditioning with control switch.

Reading and architectural lights.

Lighting switches and AC sockets.

Basin and tap with hot and cold water

· Hot and Cold water shower mixer

Architectural lighting.
Lighting switches and AC sockets.

• 2 x Single beds with drawers &

mattresses, pillows and bed spread

Access hatch from main deck.
Air conditioning with control switch.

Lighting switches and AC sockets.

Wash basin and tap with hot and cold

FORWARD CREW CABINS (STARBOARD

Entrance door to En Suite

CAPTAIN'S BATHROOM

Fabric wall panels

Corian counter top

supply. • Mirror.

Flectric toilet

Storage locker

Sanitary accessories

Vinyl flooring

Extractor fan

& PORT SIDE)

Wardrobes

Vinyl flooring.

Reading lights.Architectural lighting.

Fabric wall panels

Corian counter top

water supply.

Electric toilet

Sky shower

Vinyl flooring.

Sanitary accessories

Architectural lighting.

EN SUITES

• Mirror.

Entrance door to En Suite

Storage locker and shelves.

Hot and cold water shower mixer

Lighting switches and AC sockets.
Extractor fan.

Sky shower

Mirror.

Glass door to shower cabin. Hot and Cold water shower mixer

Fabric/Leather wall panels

- capacity 550 kg, 6 step Stainless steel railings
- Hot and cold water transom shower
- Deck wash
- Dock connection for shore water supply with pressure regulator

GARAGE

- Overhead crane 500 kg capacity
- · Electro- hydraulic power operated garage door for opening/closing
- Water/gas tight door to engine room
- Dinghy
 Round shape openable portholes

SUNDECK

- Stainless steel framed sliding door to
- wheel house • Wide fiber glass sofas on port and
- starboard side with upholstered seats
- Tables
- Storage under the sofa seats
- Stairway from aft cockpit FRP hard top
- Lighting on under side of the hard top
 Stainless steel railings
- Bar counter
- Sink and tap with hot and cold water
- supply

 Bar stools
- lacuzzi system
- 4 x liferafts (each capacity 8 persons)

TEAK DECKING

- Main deck aft cockpit_swim platform
- gunnel area Sun deck

FLY-BRIDGE

- Stainless steel framed sliding door to
- wheelhouse. · Wide fiber glass sofas on Port and Stbd
- side with upholstered seats.
- Tables. Stairway from aft cockpit.
- FRP hard top.
 Lighting on under side of the hard top.
- Stainless steel railings.Flybridge wet bar with sink
- Bar stools (3).
- Bose Speakers linked to Saloon entertainment system (2).
- Fridge.
- Ice maker
- Bottle cooler Counter with storage.
- Life rafts capacity 16 persons (2).
- Storage and rubbish bin.
- Tender storage facilities.
- Flood lights.
- Storage under the sofa seats.
 Stainless steel sink and tap with hot and

Main helm position instruments and

Port and starboard engine displays

· Port and starboard engine control panels

- cold water supply. Crane (1000kg capacity)
- FLY-BRIDGE HELM

Helm seat

controls

Steering wheel

Engine throttle

CREW CABINS (1 & 2)

- 2 x Single bunk beds with mattresses. nillows and bed spreads.
- Wardrobes.
- · Air conditioning with control switch
- Vinyl flooring. Reading and architectural lighting
- Lighting switches and AC sockets
- Veneer/Fabric wall panels

CREW BATHROOM (common for Crew cabin 1 and 2) Corian counter top.

- · Basin and tap with hot and cold water
- supply. Mirror
- Electric toilet
- Hot and cold water shower mixer
- · Complete set of sanitary accessories (soan holder naner holder glass holder, towel rail, toilet brush holder
- sanitary iet).
- Vinyl flooring. Architectural lighting.
- · Lighting switches and AC sockets. Extractor fan.

CREW LOUNGE

- · Stainless steel sink and tap with hot
- and cold water supply
- Fridge.
 Microwave.
 Hob.
- Washing machine
- Storage locker.
 Low cabinet.
 Over head lockers
- Sofa seat and table
- Vinyl flooring.
 Air conditioning with control switch.
- Architectural lighting.
 Lighting switches and AC sockets.
 Stairs to cockpit.
 Stairs from swim platform.
- · Watertight entrance door to engine
- · Water tight entrance door to swim
- platform. Entrance door to crew cabin.
- Access to rudder compartment

COLD STORAGE

- Stairs up to galley.Wine cellar.
- Freezer. • Fridge.
- Open shelves
- Air conditioning with control switch.
- Architectural lighting. Lighting switches and AC sockets
 Port hole with blinds.
- MISCELLANEOUS
- Fenders (12)
- Mooring ropes
 Boat hooks (2)
- Owner's manuals

ELECTRICAL SYSTEM

- 220415/ V, 50 Hz, 3-phase electrical
- Main power supplied to vacht by two generators
- 380415/ V, 50 Hz, 3-phase, 100 A dockside connection with cable master
- system · Power management and load sharing
- protection system 2 x 12 V 200 Ab batteries for port
- 2 x 12 V. 200 Ah batteries for starboard
- engine 2 x 12 V, 100 Ah batteries for port
- 2 x 12 V, 100 Ah batteries for starboard
- 2 x 12 V. 200 Ah batteries for service
- 2 x 12 V 200 Ah batteries for machinery • 2 x 12 V, 270 Ah batteries for
- · Batteries are charged by four battery

chargers 24 V 100 A battery charger for service

- and machinery batteries
- 24 V. 100 A battery charger for port and

FUEL SYSTEM

Litors)

phase

Fuel capacity 7520 US Gallons (27584)

All fuel tanks provided with manhole covers, fill pipes, ventilation pipes, and

connection nines to manifold

· Fuel filters for generators/engine

Manual fuel transfer pump.

Tank senders for all tanks

FRESH WATER SYSTEM

(each capacity 200 l)

hot water

regulator

FRP fresh water tank

Electric fuel transfers pump 380V/3-

Fuel interconnection lines are made of stainless steel.

Pressurized hot and cold water system
2 x 380415/ Vac fresh water pumps

Filling and ventilations to side deck

3 x 220 VAC circulation pumps for

phase. 50 Hz for fresh water

AIR CONDITIONING SYSTEM

All compressors on 380415/ Vac

Side thruhull fitting for sea water

room with capacity 24,000 Btu

· Sea water pump 380415/ Vac,

Sea valve for sea water intake

Side thruhull fitting for the sea

and sea water pumps placed in

Plumbing lines are made of PVC

A/C control switches in all areas

FIRE EXTINGUISHING SYSTEM

firefighting purpose

Fire alarm system

engine room

and nozzles

BILGE SYSTEM

bypass valves

purpose

Solas Life jackets (20).

Life rings 24" (2).

Electric pumps with bypass valves for

Portable dry powder fire extinguishers

in all areas • FM 200 fire extinguishing system for the

Fire lines are made of CuNiFer/Stainless

Submersible electric bilge pumps fitted

each water tight compartment

· Bilge high water level alarm system for

each water tight compartment
Fire and bilge line manifold system with

2 x electric pumps for fire/bilge purpose

bypass valves for the fire and bilge

LIFE RAFT AND SAFETY EQUIPMENTS

(each pump act as a backup for the other)
Hand operated diaphragm pump with

steel pipes • Fire hydrant valves with fire hose reel

All plumbing lines are well

water discharge • Chiller units, chiller water pumps

Self contained A/C system for the engine

All air handlers on 220 Vac

• 2 x sea water pumps

discharge

50 Hz

engine room

insulated

2 x chiller water pumps

3 x electric water heaters for hot water

2 x water makers 260 l/hr. 380415/ V. 3

Dock connection for shore water supply

on aft swimming platform with pressure

One handheld shower with hot and cold

water supply on swimming platform

Chilled water air conditioning system

4 x 8.5 t capacity air conditioning chillers

Isolation valves to fuel manifold.

FRP integrated fuel tanks

Manual fuel shutoff valve

Back Box (B&w BB 6 ceiling)

Pre-mount kit (B&w PMK C8)

2 x HDMI Extender Over Single

Blu-ray disk player (Samsung

Programming 1 Hr (Archimedia

services programming 01 H)

iPad mini 2nd generation with

retina display)
Cover Case for iPad mini 2nd

Subwoofer Amplifier (Sonance

A800 Woofer amplifier 230V)

Ceiling Subwoofer (Sonance Large

Enclosure (Sonance large round

32" Mirror TV (Platinum Vision PMT)

Programming 2 H (Archimedia services programming 02 H)

Stereo ceiling speaker (B&w CM664SR)
Back box (B&w BB 6 Ceiling)

• 2 x HDMI Extender Over Single CAT6

HDMI Receiver Over Single CAT6 (Kordz

HDMI Sender Over Single CAT6 (Kordz PLX-HDB.1 Sender)

Pre-mount kit (B&w PMK C6)

• Blu-ray Disk Player (Samsung

Programming 1 Hr. (Archimedia

services programming 01 H)

gen.with retina display)

for iPad mini)

Double Guest Cabin 2

32" Mirror TV (Platinum)

iPad mini 2nd generation with retina

display (16 GB Apple Ipad mini 2nd

AP Wifi system (Ubiquity AP enterprise)
 Cover case for ipad mini 2nd

generation (Archimedia cover case

Vision PMT 320 - 1200 x 1200)

services programming 02 H) • Stereo ceiling speaker (B&w CM664SR)

Programming 2 H (Archimedia

Back box (B&w BB 6 Ceiling)

Pre-mount kit (B&w PMK C6)

HDMI Receiver Over Single

Single CAT6 (Kordz PLX-HDB.1)

CAT6 (Kordz PLX-HDB.1 Receiver) HDMI Sender Over Single

CAT6 (Kordz PLX-HDB.1 Sender

· Programming 1 Hr. (Archimedia services

programming 01 H) • iPad mini 2nd generation with retina

display (16 GB Apple Ipad mini 2nd

(Archimedia cover case for iPad mini) • Twin Guest Cabin 1

Programming 2 H (Archimedia services)

Stereo ceiling speaker (B&w CCM664SR)
Back box (B&w BB 6 Ceiling)

gen. with retina display) Cover case for ipad mini 2nd gen

32" Mirror TV (Platinum Vision PMT 320 – 1200 x 1200)

Pre-mount kit (B&w PMK C6)

2 x HDMI Extender Over Single CAT6 (Kordz PLX-HDB.1)

HDMI Receiver Over Single CAT6 (Kordz PLX-HDB.1 Receiver)

HDMI Sender Over Single CAT6 (Kordz PLX-HDB.1 Sender)

· Programming 1 Hr. (Archimedia services

with retina display (16 GB Apple Ipad mini

Blu-ray Disk Player (Samsung

programming 01 H)

iPad mini 2nd generation

2nd gen.with retina display)

AP Wifi system (Ubiquity AP

BD-F5100)

enterprise)

programming 02 H)

Blu-ray Disk Player (Samsung

BD-F5100)

2 x HDMI Extender Over

(Kordz PLX-HDB 1)

PLX-HDB.1 Receiver)

BD-F5100)

Enclosure (sonance targe acoustic enclosure)
 Square adapter with grille

(Sonance VP8SQ)

Double Guest Cabin 1

320 - 1200 x 1200)

mini 2nd gen.with

VP85RW-Round)

retina display (16 GB Apple ipad

generation (Archimedia cover case for ipad mini)

BD-F5100)

CAT6 (Kordz PLX-HDB.1 Receiver)

2 x HDMI Sender Over Single CAT6 (Kordz PLX-HDB.1 Sender)

· Life rafts capacity10 persons each (2).

Fire dampers safety on Port and

Starboard side vent shaft. • Portable fire extinguishers as per plan

BLACK AND GREY WATER SYSTEM

FRP grey water tank (aft)Stainless steel grey water tank (fwd)

Tank sentry system for black and grey water tanks

• 3-way diverter valve to under water

Waste water treatment system

automatically and manually

PVC pipes/flexible hoses

ENTERTAINMENT SYSTEM

VP65R XT)

VP65R XT)

Wheel house

enterprice)

retina display)

Main saloon

Black tank overboard discharge on

Black and grey water numps works on

Black and grey water pumps works on

380415/V, 3-phase • Black and grey water plumbing lines are

• 4 x ceiling speaker (Sonance

2 x ceiling speaker (Sonance VP65R XT)

2 x ceiling speaker (Sonance)

• Stereo ceiling speaker (B&w BB

6 ceiling) • Back box (B&w BB 6 ceiling)

Pre-mount kit (B&w PMK C6)

AP Wifi system (Ubiquity AP

iPad mini 2nd generation with

retina display (16 GB Apple

iPad Programming (Archimedia

services Programming for iPad)
HDMI over CAT6 receiver

ipad min 2nd gen.with

(Archimedia HDMI/

CAT6 receiver provision)

(Samsung UA65F8000)

Case for iPad mini with Retina

display (Lifeproof iPad mini FRE)

• 65" Smart full HD LED Television

• Programming 2 H (Archimedia

Services Programming 02 H)

Pre-mount kit (B&w PMK CB)

CAT6 (Kordz PLX-HDB.1)

5 x Ceiling speaker (B&w CCM362)
Back Box (B&w BB 6 Ceiling)

2 x HDMI Extender Over Single

• HDMI Receiver Over Single CAT6

(Kordz PLX-HDB 1 receiver)

(Kordz PLX-HDB.1 sender)

Blu-ray disk player (Samsung

• Programming 1 Hr. (Archimedia

Services Programming 01 H)

Ipad mini 2nd Generation with

AP Wifi system (Ubiquity AP

Waterproof Ipad mini case

Ceiling Subwoofer (Sonance)

VP85RW-Round)

acoustic enclose)

(Sonance VP8SQ)

Owner's cabin

• Square adapter with grille

(Lifeproof Waterproof Ipad mini

Subwoofer Amplifier (Sonance A800 woofer amplifier 230V)

Enclosure (Sonance large round

55" UHD TV (Samsung UA55F9000AR)

vices programming 02 H)

• 5 x Ceiling speaker (B&w CCM362)

Programming 2 H (Archimedia)

mini 2nd gen. with

retina display (16 GB Apple iPad

BD-F5100)

retina)

case)

Enterprice)

HDMI Sender Over Single CAT6

discharge or waste water treatment

First Aid kit (2)

Fire blanket (2)

FRP black water tank

Electric toilets

system

ide deck

Sun deck

Aft lounge

• Boy

Cover case for ipad mini 2nd generation

(Archimedia cover case for iPad mini)

services programming 02 H) Stereo ceiling speaker (B&w CCM664SR)

32" Mirror TV (Platinum Vision

PMT 320 – 1200 x 1200) • Programming 2 H (Archimedia

Back hox (B&w BB 6 Ceiling)

Pre-mount kit (B&w PMK C6)

• 2 x HDMI Extender Over Single

CAT6 (Kordz PLX-HDB.1 Receiver) • HDMI Sender Over Single CAT6

• Programming 1 Hr. (Archimedia

services programming 01 H) • iPad mini 2nd generation with

retina display (16 GB Apple

Cover case for ipad mini 2nd

case for iPad mini)

Crew lounge

BD-F5100)

Head End

generation (Archimedia cover

24" LED TV (Toshiba 24P2305-E)

Blu-ray Disk player (Samsung

Programming 1 Hr. (Archimedia

services programming 01 H)

8 x Digital music player (Sonos SONOS CONNECT)

Programming 1 H (Archimedia)

• Programming 3 H (Archimedia

services programming 03 H)

services programming 03 H)

Desktop computer (Apple MAC

Processor (Savant HST-SMRTD-00)

1µ rack Shelf (Savant RCK-300001-)

(Archimedia services programming 02 H)

Programming 2 H (Archimedia services programming 02 H)

4 x Smartcontrol 8 (Savant

SSC-0008000-Programming 2 H

6 x Infrared (ir) Emitter (Savant

IRB-100000-) • 48 Ports Switch (Cisco SG20050-P)

Router Firewall (Draytek VIGOR2850)
 Extra 1TB memory space (Wd My

(Middle Atlantic ERK-2725- CONFIG)

Lacing bar (Middle Atlantic LBP-1A)Sh

Space Steel Blank Panel (Middle

Rack Screw (Middle Atlantic HG)

Series Zero Space Rackshelves (Middle Atlantic SH-5A)

8" Cable Management Straps. (Middle Atlantic TW12-S)

• 1U Shelf (Middle Atlantic URT1)

System rack with accessories

Space Steel Blank Panel

Sh Series Zero Space

(Middle Atlantic EB11U)

· 8" Cable management straps

(Middle Atlantic TW12-S) • 1U Shelf (Middle Atlantic URT1)

(Middle Atlantic ERK-2725-CONEIG)

Lacing Bar (Middle Atlantic LBP-1A)

Rackshelves (Middle Atlantic SH-5A)

105

System Rack with accessories

MINI 2 3GHZ)

book 1T)

Atlantic FB11U)

services programming 01 H)

6 x Satellite receiver (Humax IR3000HD)

3 x 7.2 A/V receiver (Integra DTR-40.6)
 Programming 3 H (Archimedia

Multi channel amplifier
 (Sonance SONAMAO 1230)

6 x Digital media receiver (Apple APPLE TV 3G)

Satellite receiver (Humax IR3000HD)

Ipad mini 2nd gen. with retina

CAT6 (Kordz PLX-HDB.1)

HDMI Receiver Over Single

(Kordz PLX-HDB 1 Sender) Blu-ray Disk Player (Samsung

BD-E5100)

display)

Twin Guest Cabin 2

- starboard engines batteries
 24 V, 80 A battery charger for
- emergency batteries 24 V, 30 A battery charger for port and
- starboard side generator batteries
- 24 Vdc emergency lighting system in all areas
- 220 Vac outlets in all cabins
- Tank sentry system for all tanks
- · Outgoing circuits protected by circuit
- breakers · All seacocks under the water line are
- grounded 2 x electric fans for the engine room
- venting system
- 12 x under water lights

NAVIGATION SYSTEM

- Navigation equipments as follows
- 2 x 19" Garmin GPS MAP GMM 190 multi-touch glass helm displays at main
- helm station • 2 x 19" Garmin GPS MAP GMM 190
- multi-touch glass helm displays at sundeck helm station
- 2 x Garmin GPSMAP 8530 Black box • 2 x Garmin grid remote input device
- Radar 12kW, 72NM
- Radar 6kW, 72NM
- 2 x Garmin remote sounder GSD 24
- Garmin VHF 200i, BLK, International 2nd Station, antenna and bracket
- Garmin, GHP 12, Marine autopilot W/GHC 20
- Garmin GHC 20 Marine autopilot
- control unit Garmin GMI 20 Marine instrument
- 2 x Garmin GC10 camera standard
- image 2 x Garmin GPS 19X NMEA 2000
- 2 x Garmin VAW450S-Blue chart G2
- vision gulf SW
- 2 x Garmin card reader
- Garmin Marine Wi-Fi adapter kit
 Garmin Marine heading sensor
- NMEA01832000/ Garmin GRF 10 Rudder sensor.
- · Garmin AIS 600 with antenna and bracket.
- Mast area equipped with radars satellite antenna, horn wind speed, navigation lights.
- lightening arrester, horn, search light fwd and aft. Camera monitoring system (3 areas): 1@ sundeck. 1@ main
- deck aft cockpit and 2@ engine
- Night vision camera monitoring system.
- Navigation lights according to the international regulations

Not Under Command light 01

Not Under Command light 02

COMMUNICATION SYSTEM

Provision for shore telephone

· Intercom telephone system for all

SART (Search And Rescue Transponder)

ALARMS AND MONITORING SYSTEM

· Alarm and monitoring display panels

to be located at wheel house, engine room and crew lounge: Alarm monitor panel can display of all tanks level

indication; navigation lights control and

monitoring; bilge sensors; status of

hatches and doors; status of each fire

detection zones; voltage of batteries

pumps; port and starboard side exhaust

and status of chargers: status of

gas temperature

- · Navigation lights (red and green) Stern light
- Head on mast • Anchor light on mast

cabins

connectior

EPIRB



P.O. Box 666, Sheikh Khalifa Bin Zayed Street, Ajman, United Arab Emirates T. +971 6 7406060, F. +971 6 7406062, gci@gulfcraftinc.com

www.gulfcraftinc.com

www.majesty-yachts.com

V 02. 2017



Pictures in this catalogue may be taken from different vessels of the same type for example purpose only. Performance estimates are given in good faith, but are in no way guaranteed. Dirt on the hull, damage to the propellers, external water and air temperatures and added weight, fuel and water carried can all adversely affect performance. For these and other reasons we can give no performance guarantees. Data and characteristics are not binding: details, colors, descriptions and illustrations are for information purpose only. The drawings and pictures may include specific equipment or modifications which are not part of the standard specifications of the vessel. Standard specifications may be defined differently in different sales territories. Gulf Craft Inc. reserves the right to make any changes in specifications or equipment without prior notice. In case on any inconsistencies between specification sheet, product catalogue and price list, the price list prevails. Customers are recommended to contact one of our sales representatives to reconfirm standard and optional features on the vessels.



SETTING NEW STANDARDS OF LUXURY

by Gulf Craft