



# SUPERYACHT COLLECTION



MAJESTY 155













Dining Area Main Galley

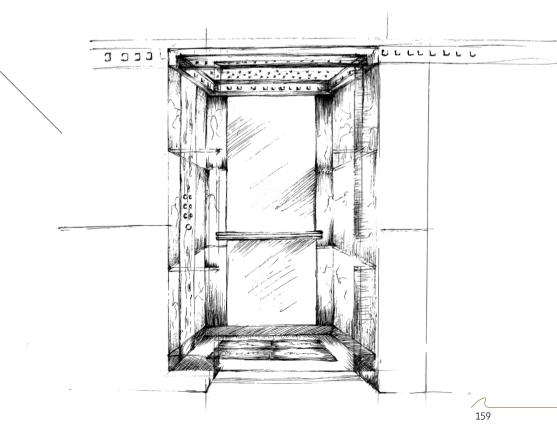
Thanks to Gulf Craft's very own Design Studio, the elaborate and sophisticated exterior and interior detailing of the Majesty 155 emanates opulence in both style and functionality – from premium quality fabrics to lavish furnishings, while its naval architect was completed in Italy by Yankee Delta Studio.





Main Lobby - Elevator

Cigar Lounge












Top . Owner's Seating  $\ \ \ \ \$  Bottom . Owner's En Suite



Double Guest Stateroom



Double Guest En Suite

The 47m superyacht, Majesty 155, offers unequivocal luxury, with six expansive stateroom that can sleep up to 14 guests. While an elevator that carries guests between the lower, main, and upper decks offers added onboard convenience.




Twin Guest Stateroom






Twin Guest En Suite



Top . Upper Deck Saloon | Bottom . Captain's Cabin



Wheelhouse




Beach Club

Those looking to spend time under the sun's golden rays will find comfort in the superyacht's dedicated beach club. An ornately designed fountain is situated on the sundeck, and a beautiful waterfall cascades from the sun deck into the craft's Jacuzzi on the upper deck.






Sun Deck Seating











# **TECHNICAL SPECIFICATIONS**

LENGTH OVERALL	156 FT 2 IN (47.60 M)
BEAM	31 FT 6 IN (9.60 M)
DRAFT	6 FT 8 IN (2.05 M)
DISPLACEMENT	390 T APPROXIMATELY
FUEL TANK CAPACITY	14,460 US GAL (54,737 L)
FRESH WATER TANK CAPACITY	1,900 US GAL (7,192 L)
BLACK TANK CAPACITY	550 US GAL (2,085 L)
GREY TANK CAPACITY	2,070 US GAL (7,835 L)
GENERATORS	2 X 125 KW, 50 HZ
ENGINES	2 X 2,012 HP

Please note this is the technical specifications of Majesty 155. Gulf Craft reserves the right to add, modify or delete specifications and features at any time as part of our continuous product improvement programme.

#### Hull and superstructure construction

- GRP with closed core cell foam applied by the way of vacuum bagging
- First layer laminated Vinylester resin
   Outer skin laminated by Isopathalic polyester resin
- Gurit core frames and bulkheads
- · Quadraxial, biaxial and E- glass for inner nd outer skin laminate
- Solid fiberglass laminate keel and chines

#### Super structure

 Core cell foam laminated by Quadraxial. biaxial and E-glass for inner and outer skin laminate

- Mooring
   2 x 260 kg capacity galvanized iron high
- holding power balanced anchors

  2 x 220 m length, 19 mm diameter galvanized iron stud link chains for anchors
- 2 x hydraulic windlasses
- 2 x stainless steel anchor pockets for anchor launch and retrieve
- · 10 x hawser pipes, located on each side in the area:
- 4 x at bow area
- 2 x at mid ship 2 x at aft cocknit
- 2 x at aft swim platform
- 10 x stainless steel cleats, located on
  - each side:
- 4 x at bow area
- 2 x at mid ship
- 4 x at aft cockpit
- 2 x vertical capstans at aft cockpit

#### Deck fittings

- Water tight pantograph door on the port side gunwale for access to main
- Water tight pantograph door on the starboard side gunwale for access to main lobby
- Water tight door at aft cockpit for access to garage 2 x water tight pantograph doors at wheel
- house, each on port and starboard side for access to side gunwale

  Sliding door on the main deck starboard
- side gunwale for balcony
- Sliding door on the starboard side at owner's cabin for balcony
   Port and starboard side bulwark doors at aft cockpit and mid ship
- Deck hatch access to chain compartment
   Fresh water deck wash outlets

- Fuel and water fillers
- Stainless steel handrails Front wind screen wipers with fresh water
- washing system

  Lighting around the side deck

  Upholstered sofa seats and tables at
- forward area Storage within the forward sofa seat
- moulding Round shape fixed portholes
- Rectangular shape fixed windows
- Wheel house front wind screen
- Side windows at main deck and upper deck
- Balcony platform at main deck starboard side gunwale Balcony platform at owner's cahin
- starboard side
- Stair way to upper deck on the port Stair way to upper deck on the starboard

#### Main deck aft cockpit

- · Electric patio door to saloon
- Cockpit lighting
   Fixed table with stainless steel bases
- Upholstered sofa seats
   Storage within aft seat moulding
- Integral stairway to upper deck, aft cocknit
- Stairs down to garage
- Steps to down bathing platform
- Stainless steel stanchions

- Hvdraulic passerella
- Marquipt ladder

- Overhead crane 1,500 kg capacity
- Electro- hydraulic power operated garage door for opening/closing on starboard side
- Sliding type water tight/fire door between the garage and engine control room
- Water tight/ fire door between the beach
- club and garage

  Stair case to main deck aft cockpit

#### Upper deck

- Electric sliding door to upper deck lounge
   Upholstered sofa seats on port and
- starboard side
- Stair way to main deck aft cockpit
- . Stair way on the port and starboard side
- Stainless steel railings
- 6 x life rafts (10 persons each capacity)
- Jacuzzi system

#### Sundeck

- Upholstered "U" shaped sofa seats and tables on port and starboard side
- Storage within the sofa seat moulding Stainless steel framed wind deflector
- screen Sun lounger
- Seats at sun lounger
- Storage counter
   Sun beds on port and starboard side
- Bar counter
   5 x bar stools

- Service counter
   Sink and tap with hot and cold water supply
- Fiberglass hard top
- Lighting on underside of hard top Deck lights

#### Teak decking

- Main deck aft cockpit, swim platform, bow area, port and starboard side gunnel area
- Upper deck aft cockpit, port and starboard side gunnel area
- Sun deck

- · 2 x electric helm seats
- Main helm position instruments and controls
- Port and starboard engine displays
- Bow thruster control
- Fire detection alarms
- Forward and aft search light controls
- Port and starboard side engine room electric fan controls
- Gyro compass Magnetic compass
- Steering wheel Horn switch
- Engine throttle
- Autopilot
- Wiper controls
- Whistle control
- Port and starboard windlass controls
- Stabilizer display Navigation displays
- Rudder angle indicator
- VHF radio
- Alarm and monitoring system panel
- Bilge pumps switche

#### Main deck aft docking station

- Main deck aft docking station controls
- Engine control switches
- Bow thruster joystick
- Engine throttle Horn switch

### Upper deck port docking

- Upper deck port side docking station
- Engine control switches
- Bow thruster joystick Engine throttle

### Upper deck starboard docking

- Upper deck starboard side docking station controls:
- Engine control switches
- Bow thruster joystick Engine throttle

#### Electrical system

- Electrical system of the boat is 3-phase, 380415/ V, 50 Hz (limiting fluctuations in
- shore power voltage to +/- 4%)
  Main power supplied to yacht by two
- generators (125 kW) Backup generator 16 kW
- 60 kW shore power transformer frequency inverter 2 x 380415/ V, 50 Hz, 3-phase, 100A dockside connection with cable master
- system Power management and load sharing
- protection system 2 x 12 V. 270 Ah batteries for port side
- 2 x 12 V, 270 Ah batteries for starboard side engine
  • 2 x 12V, 100Ah batteries for port side
- generator

  2 x 12 V, 100 Ah batteries for starboard
- side generator
  2 x 12 V, 100 Ah batteries for backup
- generator
  2 x 12 V, 200 Ah batteries for service
- 2 x 12 V 270 Ah hatteries for machinery 2 x 12 V, 200 Ah batteries for emergency
- 2 x 12 V, 100 Ah batteries for GMDSS batteries
- Batteries are charged by six battery chargers
- 100 A, 24 V battery charger for service and
- machinery batteries 100 A, 24 V battery charger for port and starboard engine batteries
- 80 A, 24 V battery charger for emergency 30 A. 24 V battery charger for generator
- batteries 30 A, 24 V, battery charger for backup generator batteries 30 A, 24 V, battery charger for GMDSS
- batteries Main switch board system equipped with magnetic contactors, overload protections
- and short circuit protections 380415/ V panel is equipped with the following apparatus for each generator
- Volt meter with select switch
- Frequency indicator Ampere meter with current transformers
- Watt meter
- Signal light on Signal light alarm
- Signal light disconnect For shore connections:
- Volt meter with select switch Ampere meter with current transformers
- Phase sequence meter
- Signal light connect
- Signal light disconnect
- Signal light shore energized
- For 24 V system: Voltmeter for general service battery

  Voltmeter with change over switch for the
- engine starting batteries Ampere meter
- Outgoing circuits protected by circuit breakers
- Protection to the phase line sequence 220 VAC power outlets in all cabins
   Tank sentry system for all tanks
- Emergency lighting in all areas . 2 x electric fans for the engine room
- enting system 2 x electric blowers for the garage
- Air extraction system for all bathrooms
   Under water lights all around

### Navigation system

- Navigation equipments as follows:
   2 x 26" Navigation displays
- 26" ECDIS display 2 x GS 95 display Echo sounder display 2 x 10 kW radars
- GMDSS A3 station Autopilot control display

- Gyro compass
- Magnetic compass
- ROT display
- Wind display
- Water speed display
- VHF radio
- 3 x portable VHF radio
- AIS system
- DGPS system AMI control panel
- FPIRR
- 2 x SART · Mast area equipped with radars, satellite antenna, horn , wind speed, navigation lights lightening arrester horn search
- light fwd and aft Camera monitoring system (pan/tilt/zoom) 5 areas; 1@ sundeck, 1@ main deck aft cockpit and 2@ engine room, 1@ main deck port side gunwale, 1@ main deck starboard side gunwale
- Night vision camera monitoring system
   Navigation lights according to the
- international regulations Navigation lights (red and green)
- Stern light
- Head on mast Fwd mast light
- Anchor light on mast NUC Light -1

  - Communication system
  - Phonetech communication system connected with following areas:
  - Wheel house Owner's cabin
  - Main saloon
  - VIP cabin Double guest cabin (port side)
     Double guest cabin (starboard side)
  - Twin guest cabin (port side)
  - Twin guest cabin (starboard side) Main galley
  - Cigar lounge Captain cabin
  - Crew cabin 1 (port side) Crew cahin 2 (starhnard side)
  - Crew cabin 3 (port side) Crew cabin 4 (starboard side)
  - Crew lounge & pantry Engine room Beach club

### Elevator

- Alarms and monitoring system · Alarm and monitoring display panels located at wheel house, engine room and crew lounge: Alarm monitor panel
- can display of all tanks level indication: navigation lights control and monitoring; bilge sensors: status of hatches and doors; status of each fire detection zones; voltage of batteries and status

## of chargers; status of pumps; port and starboard side exhaust gas temperature.

- Entertainment system
- Double guest cabin (port side)
- 55" UHD TV Programming 2 H
- Stereo ceiling speaker Ipad mini 16 GB Wi-Fi
- Cover case for Ipad mini Smart link receiver with control
- · Wi-Fi access point Flat mount kit for Zoneflex
- Double guest cabin (starboard
- side) 55" UHD TV Programming 2H
- Stereo ceiling speake · Ipad mini 16GB Wi-Fi
- Cover case for load mini Smart link receiver with control Twin guest cabin (port side)
- 40" Smart Evolution 3d Full HD LED TV - Stereo ceiling speaker - Ipad mini 16 GB Wi-Fi

Wi-Fi access point

Cover case for Ipad mini Smart link receiver with control Flat mount kit for Zoneflex

- Twin guest cabin (starboard side)

  - 40" Smart Evolution 3d Full HD LED TV
  - Steren ceiling sneaker

  - o Cover case for Ipad mini Smart link receiver with control

  - Crew galley

  - Digital media receiver iPod touch 32 GB
  - Blu-ray disc player
  - Waterproof Ipod case Satellite receiver
  - Aft Reach club
  - Ceiling speaker
  - Smart link receiver with control Ipad mini 16 GB Wi-Fi
  - . Waterproof Ipod case
  - Bow seating area - Ceiling speake
  - Inad mini 16GB Wi-FI Cover case for Ipad mini
  - 55" UHD TV
  - Subwoofer amplifier Ceiling speaker
  - Ceiling sub woofer Ipad mini 16 GB Wi-Fi
  - 7.2 Ch AV receiver Security sleeve for Ipad mini Table top mount and charge Smart link receiver with control

### Wi-Fi access point

- Cigar Lounge
- 46" F8000 Smart Evolution 3D full HD LED TV - Ceiling speaker
- Ipad mini 16GB Wi-Fi Cover case for Ipad mini Smart link receiver with control Wi-Fi access point
- Flat mount kit for Zoneflex Main gallev
- Ceiling speaker Ipad mini 16GB Wi-Fi
- Cover case for Ipad mini Smart link receiver with control
- Main Saloon/Dining
- 65" 3D LED screen Subwoofer amplifier Ceiling speaker
- Ceiling subwoofer Ipad mini 16GB Wi-Fi
- HDMI over CAT6 Receiver
  HDMI sender over single CAT6 Transmitter HDMI Extender over single CAT6 Security sleeve for Ipad mini

#### Tablet mount and charger Smart link receiver with control

- Wi-Fi access point Main deck aft cockpit
- Subwoofer amplifier Ceiling speaker Ceiling subwoofe
- Owner's cabin · 65" 3D LED screer
- Subwoofer amplifier Ceiling speaker Ceiling subwoofer Ipad mini 16GB Wi-Fi

HDMI over CAT6 Receiver

- HDMI over CAT6 Receiver HDMI sender over single CAT6 Transmitter HDMI Extender over single CAT6
- Security sleeve for Ipad mini Table top mount and charger Smart link receiver with control Wi-Fi access point - Flat mount kit for zoneflex
- Owner's Bathroom (Main deck) Ceiling speaker 32" Mirror TV
- Ceiling speaker HDMI over CAT6 Receive

HDMI sender over single CAT6 Transmitter HDMI Extender over single CAT6

- Ipad mini 16 GB Wi-Fi
- Cover case for Ipad mini

  Smart link receiver with control

- 55" LED TV Subwoofer Amplifier
- Ceiling speaker

- Cover case for Ipad mini

- Ceiling speaker Ipad mini 16GB Wi-Fi

- 8-Channel multi-room amplifier
- Smart audio 12-zone distributed audio
- Av Matrix switcher
- Smartlink 4-port output module HD live media plaver
- Savant Da Vinci Software license Pro Redundant
- Pro Host Surface Shelf with cover Smart control 8
- · Brush panel
- 4TB Hard Drive Addressable RS-422485/ To RS-232
- Dual Low Voltage Relay Module
   Smart lighting controller
- · Power meter - Modem/Router Boot Sequence PDU
- Fuel system FRP fuel tanks All tanks provided with manholes, fill pipes, ventilation pipes, and connection
- 3-phase
- . Isolation valves to fuel manifold Fuel fillers on port and starboard side deck Fuel lines are made of stainless steel/hoses
- generators by flexible hoses/stainless

- 32" I FD TV
- Upper deck Captain's cabir
- Stereo ceiling speaker
- Wi-Fi access point
   Flat mount kit for Zonefles

- HDMI sender over single CAT6 Transmitter

- Waterproof Ipad mini case
   Smart link receiver with control
- · Analog audio input card · 16-Channel digital audio power amplifier
- platform

  Digital media receiver
- 1-year limited warranty extension per Player Audio / Video network server
- Satellite receiver Desktop computer
- Patch panel 48 ports switch
- Router Firewall
   Smart wireless LAN controller
- converter Four Module Enclose Surface Mount Lid
- hardware Monitoring devices
- pipes to manifold Fuel shutoff valve
- Fuel pipe connections to engines/

#### Upper deck: Panoramic Saloon

- Ceiling Subwoofer Smart link receiver with control
- 1x2 HDMI Distribution Amplifier/Splitter.
   HDMI over CAT6 Receiver
- HDMI Extender over single CAT6 Inad mini 16 GB Wi-Fi
- Wi-Fi access point Flat mount kit for Zoneflex
- 65" I FD TV
- Main Head End
- Stereo preamp output card with audio
- 7.2 Ch AV Reveiver Blu-Ray audio / video network player
- Infrared (ir) Emitter 4-channel HDMI innut card
- Infrared (ir) Emitter 24 ports switch
- Brush panel - Patch panel
- Smart-UPS RT 6000VA 230V - Smart-ups Rt 19" Rail kit - Remote Monitoring & management
- Axs System for Millwork and In-wall
- Fuel filters for engines and generators
   MIB 303 fuel filtration system
- Emergency manual fuel transfer pump
- Electric fuel transfer pump 380 Vac Electric fuel transfer pump 24 Vdc

#### Bilge system

- High water level alarm system for each water tight compartment
- Automatic submersible bilge pumps to be fitted in each water tight compartment
- Fire and bilge line manifold system
- Flectric nump with bypass valves for fire/
- bilge purpose
   Hand operated diaphragm pump with
- bypass valves for suction of the bilges

   Bilge lines are made of CuNiFer/stainless steel/flexible hoses

#### Fire and safety system

- Flectric numps with bypass valves for firefighting purpose

  • Electric pump for fire/bilge purpose
- Fire alarms connected with sensors placed in various area of the yacht
- Portable dry powder fire extinguishers in all areas
- · Fire extinguishing system for the engine
- Fuel chutoff valve
- Fire lines are made of CuNiFer/stainless steel pines

#### Power and drive system

- Power assisted servo hydraulic steering system

  Hydraulic bow thruster 130 hp

- Trac 640 stabilizer system
   2 x propellers, 5-bladed, AB2 material
- 2 x bronze P-brackets
- 2 x bronze rudders
- 2 x dunley steel tail shafts
- Seawater strainers for main engines/
- generators
- Cathodic protection provided by zinc

#### Black and grey water system

- FRP black water tank
- FRP grey water tank
- Waste water treatment system Tank level indication and alarm monitoring
- Overboard discharge on side deck Black and grey water pumps works on
- automatically/manually Black and grey water pumps on 380415/
- V, 3-phase
   Plumbing lines are made of uPVC pipes/
- flexible hoses
- Flactric toilate

#### Fresh water system

- FRP fresh water tank
   2 x 380 VAC fresh water pump
- · Pressurized hot and cold water system 4 x electric water heaters for hot water
- (each capacity 200 l) 3 x 220 VAC circulation pumps for hot
- Filling and ventilations to side deck
- Dock connection for shore water supply on aft swimming platform with pressure
- One handheld shower with hot and cold. water supply on swimming platform
- Anchor wash down system with fresh
- Wind screen wipers with fresh water washing system
  • 2 x water makers 1,800 gal/day, 380415/ V,
- 3 phase, 50 Hz for fresh water
- Inline filters for fresh water system

### Air conditioning system

- Chilled water air conditioning system with capacity 288,000 Btu
   All compressors on 380415/ V and air
- handlers on 220 VAC
- 3 x sea water pumps for chillers • 3 x chiller water pumps
- Sea valves for sea water intake
- Chillers, chiller water pumps, sea water pumps placed in engine room
- All A/C supply and reverse plumbing lines are made of uPVC pipes
   All plumbing lines are well insulated
- A/C control switches in all areas
- Self contained A/C system for the engine room with capacity 2 x 24,000 Btu
- Sea water pump 230 Vac. 50 Hz Sea valve for sea water intake

- Self contained A/C system for the audio/ video rack with capacity 7,000 Btu
- Refrigeration system for the cold storage
- and freezer room
- Sea water numn
- Sea valve for sea water intake
   Cooling system in all open area
- o Sun deck seating area, upper deck seating area. beach club

#### Lubricating oil changing system

- FRP fresh luhe oil ta FRP dirty lube oil tank
- 2 x electric oil transfer numps
- Manual oil change pump Manifold system

#### Appliances

- Main Galley
- Fridge Freezer
- Ico Makor
- Induction Hob (90cm) Integrated Cooker Hood
- Combi Steam Oven
- Combi Oven
- Coffee Machine
- Oven (90cm)
- Combi Grill
- Tepan yaki
- Dishwasher
- Crew Lounge & Laundry Area
- Combi Fridge-Freezer Microwave Oven
- 4 zone Induction Hob
- Dishwashe
- 2 x Washer
- 2 x Dryer - Stove
- Upper deck lobby - Under counter Fridge
- Wine cooler
- Miscellaneous
- Safe
- Sundeck - Chest Freeze
- Ice maker
- Under counter Fridge

### Interior specifications

### Main deck

- Saloon Electric natio door
- Sliding door to starboard side balcony
- Sofa seats and chairs
- Sofa side tables
   Shelves on port and starboard side
- Fitted carpet Wooden flooring
- Side windows black art blinds and
- roman blinds
- Architectural lighting
   Lighting switches and AC sockets
- Air conditioning
   Curtains for main saloon door

- Main dining
- Dining table
   12 x dining chairs
- Wooden flooring
   Low counters on port and starboard side Sliding door to main lobby
- Sliding door to main galley
- Side windows with roman blinds
- Architectural lighting Air conditioning

### Main lobby

- Side pantograph door leading to starboard side gunwale

  Stairs down to lower deck guest lobby
- Stairs up to upper deck lobby
- Elevator
- Storage
- Architectural lighting
- Marble flooring

#### Day head

- · Wash basin and tap with hot and cold
- water supply
- Flectric toilet
- Shelves
   Marble flooring Architectural lighting

- Sea water pump 230 Vac. 50 Hz Sea valve for sea water intake

- Complete set of sanitary accessories Lockable water tight side pantograph door

Lighting switches and AC sockets

- leading to port side gunwale

   Stainless steel sink and tap with hot and cold water supply

  Counter
- Overhear lockers Dining table and chairs
- Sofa seat
- Dumbwaiter Stairs down to crew lounge
- Vinyl flooring
- Windows with pleated blinds Air conditioning
   Architectural lighting
- Lighting switches and AC sockets

- Cigar lounge
   Round table with four chairs
- Sofa seat and table
   Side window with roman blinds
- Vinyl flooring
   Water tight door to side balcony platform
- Air conditioning Architectural lighting Lighting switches and AC sockets

- Owner's cabin
- Large double bed
   Bed side tables
- Vanity desk and stool
   Sofa seat with round table
- . Sliding door to side balcony on the starboard side
- Fitted carnet
- Sliding doors to owner's WIC and bathroom
- Air conditioning
   Architectural lighting
- · Reading lights Lighting switches and AC sockets

#### Owner's WIC

- · 2 x wardrobes
- Loose stool Marble flooring

### Owner's hathroom

Side window with pleated blinds

- Sunward bath whirpool with bask · 2 x wash basin and tap with hot and cold
- water supply Mirror
- Shower room Electric toilet
- Ridet Seat in shower room
- Shelves Side windows with pleated blinds
- · Complete set of sanitary accessories Marble flooring
- Architectural lighting Lighting switches and AC sockets

### Upper deck

### UD lounge

- Electric natio door to unner deck aft
- cockpit
- Sofa seats and table
- Sofa side table
   Round table with four chairs Wooden flooring
   Side windows with roman blinds
- Entrance door to upper deck lobby
- · Air conditioning Architectural lighting

#### Lighting switches and AC sockets

- Pantry Sink with hot and cold water supply
- Counter
- 5 x bar stools
- Dumbwaiter Niche
- Marble flooring
- Architectural lighting Lighting switches and AC sockets
- Upper deck lobby Elevator
   Marble flooring

Stairs down to main lobby

. Entrance door to wheel house

#### Entrance door to dayhead UD dayhead

- Wash hasin and tap with hot and cold
- Electric toilet
- Complete set of sanitary accessories
- Architectural lighting
   Lighting switches and AC sockets
- Sofa seat with table

- Flag storage
   Storage for life jackets and extinguishers

- Chat lighting
   Architectural lighting
   Lighting switches and AC sockets

- Captain cabin
- Large double bed
   Bed side tables
- Vanity desk
- Fitted carnet
- · Air conditioning Architectural lighting
- Lighting switches and AC sockets
   Entrance door to bathroom

- Captain's bathroom
- water supply
- Electric toilet
- Shower room
- · Hot and cold water shower mixture
- Complete set of sanitary accessories
   Architectural lighting

### Lighting switches and AC sockets

- Guest lobby

   Stairs up to main lobby Flevator
- · Fitted carpet
- Entrance door to port twin guest cabin . Entrance door to starboard twin guest Entrance door to port double guest cabin
- Entrance door to starboard do guest cabin Architectural lighting
- Double guest cabin (port side)
- Loose sofa
- Desk and stool · Wardrobe · Open shelf Fitted carpet Portholes with roman blinds and pleated
- Air conditioning Architectural lighting

# Reading lights Lighting switches and AC sockets Entrance door to bathroom

- Double guest bathroom (port side) Wash basin and tap with hot and cold water supply
- Shelves
- Electric toilet
- Bidet
   Shower room
- · Porthole with pleated blinds
- Double guest cabin (starboard side)
- Desk and stool Wardrobe

- water supply
- Marble flooring Side window with pleated blinds

- Wheel house
   Water tight doors on port and starboard
- Sofa side tables
   Electrical distribution panel lockers

- Wardrobe
- Side window with pleated blinds
- Reading lights
- Wash basin and tap with hot and cold
- Mirror
- Seat in shower room
- Lower deck
- Storage cabinets
- cahin
- Lighting switches
- Large double bed
   Bed side tables
- blinds
- Mirror
- Seat in shower room Marble flooring
   Complete set of sanitary accessories

## Architectural lighting Lighting switches and AC sockets

- Large double bed Bed side tables Loose sofa
- Open shelf

- Fitted carnet
- Portholes with roman blinds and pleated blinds
- Air conditioning
- Architectural lighting
- Reading lights
   Lighting switches and AC sockets
- Entrance door to bathroom
   Double guest bathroom (starboard side)
- Wash basin and tap with hot and cold
- water supply Shelves
- Electric toilet
- Shower room
- Seat in shower room Marble flooring
   Complete set of sanitary accessories

Twin guest cabin (port side

• 2 x single beds • Pullman bed

Drawers to beds

Bed side tables

· Desk with stool

• Ward robe

Fitted carnet

Air conditioning
 Entrance door to ensuite

blinds
• Architectural lighting

water supply

Mirror
 Electric toilet

Shower area

Shower seat

Marble flooring

2 x single beds
 Pullman bed

Drawers to beds

Bed side tables

Desk with stool

Ward robe

· Fitted carpet Air conditioning
 Entrance door to ensuite

blinds Architectural lighting

Reading lights

water supply

Mirror
 Electric toilet

Shower area

Shower seat

Porthole with pleated blinds

Lighting switches and AC socket

Marble flooring
 Architectural lighting

cold water supply Vinyl flooring
 "U" shaped sofa

Foldable dining table
 Storage under the sofa

Air conditioning
 Architectural lighting

Laundry area

Open shelves
 Portholes with pleated blinds

Lighting switches and AC sockets

Complete set of sanitary accessories

Crew lounge
- Stainless steel sink and tap with hot and

Niche

Architectural lighting

· Porthole with pleated blinds

Complete set of sanitary accessories

Lighting switches and AC sockets

Twin guest cabin (starboard side)

Porthole with roman blinds and pleated

Twin guest hathroom (starboard side)

Wash basin and tap with hot and cold

Lighting switches and AC sockets

• Ridet

Niche

Porthole with roman blinds and pleated

Reading lights
 Lighting switches and AC sockets

Twin guest bathroom (port side)

Wash basin and tap with hot and cold

- Porthole with pleated blinds Architectural lighting
   Lighting switches and AC sockets

  - Storage cabinet

  - Pullman bed

  - Architectural lighting Reading lights
     Lighting switches and AC sockets
    Crew bathroom (starboard side)

  - Open shelves

  - Wardrobe
  - Air conditioning
     Architectural lighting
  - Crew hathroom (nort side)
  - Shower
     Storage cabinet
  - Architectural lighting
     Lighting switches and AC sockets
    Crew cabin 04 (starboard side)

  - Storage cabinet

Complete set of sanitary accessories

- 2 x single bunk beds Wardrobe
- Mirror Shower

- supply

   Electric toilet
- Onen shelves
- Niche in shower room
   Complete set of sanitary accessories
- Crew cabin 2 (starboard side)

   2 x single bunk beds
- Wardrobe
   Vanity with stool
- Storage
   Vinyl flooring Porthole with pleated blinds
- Sink and tap with hot and cold water
- Mirror
- Complete set of sanitary accessories
- Vinyl flooring
- Reading lights
   Lighting switches and AC sockets
- Mirror
- Architectural lighting Reading lights
   Lighting switches and AC sockets
  Crew bathroom (starboard side)
- Complete set of sanitary accessories

- Air conditioning Vinyl flooring
- Crew cabin 1 (port side)

Freezer room

Linen storage

- 2 x single bunk beds Pullman bed
- Wardrobe · Vanity with stool
- Open shelf
- Storage
   Vinyl flooring
- Porthole with pleated blinds
   Entrance door to ensuite
- Air conditioning
   Architectural lighting
- Reading lights
- Lighting switches and AC sockets

  V20160805\_Rev 02\_Displacement P a
- g e | 26
- Crew bathroom (port side)
- Sink and tap with hot and cold water
- Shower room
- Architectural lighting
   Lighting switches and AC sockets
- Open shelf
- Entrance door to ensuite
   Air conditioning
- supply

   Electric toilet
- Storage cabinet Shower room · Niche in shower room
- Architectural lighting
   Lighting switches and AC sockets V20160805 Rev 02 Displacement P a g e | 27 Crew cabin 03 (port side)
- Entrance door to ensuite
  - Sink and tap with hot and cold water supply
    • Electric toilet
  - Vinyl flooring
    Entrance door to ensuite
    Air conditioning
  - . Sink and tap with hot and cold water supply Electric toilet
  - Architectural lighting
     Lighting switches and AC sockets



P.O. Box 666, Sheikh Khalifa Bin Zayed Street, Ajman, United Arab Emirates

T. +971 6 7406060, F. +971 6 7406062, gci@gulfcraftinc.com

www.gulfcraftinc.com

www.majesty-yachts.com

V 02. 2017

SETTING NEW STANDARDS OF LUXURY

