




SUPERYACHT COLLECTION
















Dining Area

Main Galley

Thanks to Gulf Craft's very own Design Studio, the elaborate and sophisticated exterior and interior detailing of the Majesty 155 emanates opulence in both style and functionality – from premium quality fabrics to lavish furnishings, while its naval architect was completed in Italy by Yankee Delta Studio.




Main Lobby - Elevator

Cigar Lounge





Top. Owner's Seating | Bottom. Owner's En Suite



Double Guest Stateroom



Double Guest En Suite

The 47m superyacht, Majesty 155, offers unequivocal luxury, with six expansive stateroom that can sleep up to 14 guests. While an elevator that carries guests between the lower, main, and upper decks offers added onboard convenience.



Twin Guest Stateroom




Twin Guest En Suite





Top . Upper Deck Saloon | Bottom . Captain's Cabin



Wheelhouse



Beach Club

Those looking to spend time under the sun's golden rays will find comfort in the superyacht's dedicated beach club. An ornately designed fountain is situated on the sundeck, and a beautiful waterfall cascades from the sun deck into the craft's Jacuzzi on the upper deck.



Sun Deck


Sun Deck Seating











TECHNICAL SPECIFICATIONS

LENGTH OVERALL	154 ft 2 in (46.97 m)
BEAM	31 ft 6 in (9.60 m)
DRAFT	6 ft 8 in (2.05 m)
DISPLACEMENT	390 t approximately
FUEL TANK CAPACITY	14,770 US gal (55,910 l)
FRESH WATER TANK CAPACITY	2,230 US gal (8,441 l)
BLACK TANK CAPACITY	440 US gal (1,665 l)
GREY TANK CAPACITY	440 US gal (1,665 l)
GENERATORS	2 X 125 kW, 50 Hz
ENGINES	2 X 2,012 hp

Please note this is the technical specifications of Majesty 155. Gulf Craft reserves the right to add, modify or delete specifications and features at any time as part of our continuous product improvement programme.

Please note this is the technical specifications of Majesty 155. Gulf Craft reserves the right to add, modify or delete specifications and features at any time as part of our continuous product improvement programme

Hull and superstructure construction Hull

GRP with closed core cell foam applied by

- the way of vacuum bagging First layer laminated Vinylester resin
 Outer skin laminated by Isopathalic
- polvester resin
- Gurit core frames and bulkheads Quadraxial, biaxial and E- glass for inner
- and outer skin laminate Solid fiberglass laminate keel and chines

Super structure

Core cell foam laminated by Quadraxial, biaxial and E-glass for inner and outer skin laminate

Mooring

- 2 x 260 kg capacity galvanized iron high holding power balanced anchors
- 2 x 220 m length, 19 mm diameter galvanized iron stud link chains for anchors
- 2 x hydraulic windlasses 2 x stainless steel anchor pockets for
- anchor launch and retrieve • 10 x hawser pipes, located on each side
- in the area:
- 4 x at bow area 2 x at mid ship
- 2 x at aft cockpit
- 2 x at aft swim platform
 10 x stainless steel cleats, located on
- each side: 4 x at bow area
- 2 x at mid ship
- 4 x at aft cockpit
- 2 x vertical capstans at aft cockpit

Deck fittings

- Water tight pantograph door on the port side gunwale for access to main deck galley • Water tight pantograph door on the
- starboard side gunwale for access to
- Water tight door at aft cockpit for access
- to garage 2 x water tight pantograph doors at wheel house, each on port and starboard side
- for access to side gunwale Sliding door on the main deck starboard
- side gunwale for balconv Sliding door on the starboard side at owner's cabin for balcony
- Port and starboard side bulwark doors at
- aft cockpit and mid ship · Deck hatch access to chain compartment
- Fresh water deck wash outlets
- Fuel and water fillers Stainless steel handrails
- Front wind screen wipers with fresh water
- washing system
- Lighting around the side deck
 Upholstered sofa seats and tables at
- forward area
- · Storage within the forward sofa seat
- moulding Round shape fixed portholes
- Rectangular shape fixed windows
 Wheel house front wind screen
- Side windows at main deck and upper deck Balcony platform at main deck starboard
- side gunwale
- Balcony platform at owner's cabin starboard side
- · Stair way to upper deck on the port
- gunwaleStair way to upper deck on the starboard side gunwale

Main deck aft cockpit

- Electric patio door to saloon
 Cockpit lighting
- · Fixed table with stainless steel bases
- Upholstered sofa seatsStorage within aft seat moulding
- Integral stairway to upper deck aft cockpit
- Stairs down to garage
 Steps to down bathing platform
- Stainless steel stanchions

 Hydraulic passerella Marquipt ladder

Garage

- Overhead crane 1,500 kg capacity
- Electro- hydraulic power operated garage door for opening/closing on starboard side Sliding type water tight/fire door between
- Buding type water agrin ine door between the garage and engine control room
 Water tight/ fire door between the beach
- club and garage Stair case to main deck aft cockpit

Upper deck

- Electric sliding door to upper deck lounge · Upholstered sofa seats on port and starboard side
- Stair way to main deck aft cockpit Stair way on the nort and starboard side
- Stain way on the port an gunwale to sun deck
 Stainless steel railings
- 6 x life rafts (10 persons each capacity) Jacuzzi system

Sundeck

- Upholstered "U" shaped sofa seats and tables on port and starboard side
- Storage within the sofa seat moulding
 Stainless steel framed wind deflector screen
- Sun lounger
 Seats at sun lounger
- Storage counter
 Sun beds on port and starboard side
- Bar counter
- 5 x bar stools
- Service counter Sink and tap with hot and cold water
- supply
- Fiberglass hard top
- · Lighting on underside of hard top Deck lights

Teak decking • Main deck aft cockpit, swim platform, bow area nort and starboard side gunnel area Upper deck aft cockpit, port and starboard side gunnel area • Sun deck

Main helm

2 x electric helm seats
Main helm position instruments and controls Port and starboard engine displays Bow thruster control Fire detection alarms Forward and aft search light controls Port and starboard side engine room electric fan controls Gyro compass Magnetic compass Steering wheel Horn switch - Engine throttle - Autopilot Wiper controls Whistle control Port and starboard windlass controls Stabilizer display Navigation displays Rudder angle indicator VHF radio Alarm and monitoring system panel Bilge pumps switche

Main deck aft docking station

 Main deck aft docking station controls:
 Engine control switches Bow thruster joystick Engine throttle Horn switch

Upper deck port docking

station • Upper deck port side docking station controls: Engine control switches Bow thruster joystick Engine throttle Horn switch

Upper deck starboard docking

Gyro compass

ROT display

Wind display

Navtex receive

VHF radio

- AIS system - DGPS system

- EPIRB - 2 x SART

Stern light

Head on mast

Fwd mast light

NUC Light -1

NUC Light -2

Anchor light on mast

Communication system

connected with following areas:

Double guest cabin (port side)
 Double guest cabin (starboard side)

Twin guest cabin (port side)

- Captain cabin - Crew cabin 1 (port side)

Crew cabin 3 (port side)

Crew lounge & pantry

Crew cabin 2 (starboard side)

Crew cabin 4 (starboard side)

Alarms and monitoring system

Alarm and monitoring display panels

located at wheel house, engine room and crew lounge: Alarm monitor panel

can display of all tanks level indication:

navigation lights control and monitoring bilge sensors; status of hatches and

doors: status of each fire detection

Entertainment system

55" LIHD TV

Programming 2 H

Stereo ceiling speaker

Ipad mini 16 GB Wi-Fi Cover case for Ipad mini

Wi-Fi access point
 Flat mount kit for Zoneflex

side) - 55" UHD TV - Programming 2H

Stereo ceiling speaker

Ipad mini 16 GB Wi-Fi

Wi-Fi access point

· Ipad mini 16GB Wi-Fi · Cover case for Ipad mini

Smart link receiver with contro

Twin guest cabin (port side)

• Cover case for Ipad mini • Smart link receiver with control

Flat mount kit for Zoneflex

40" Smart Evolution 3d Full HD LED TV Stereo ceiling speaker

Smart link receiver with control

Double guest cabin (starboard

Double guest cabin (port side)

zones; voltage of batteries and status

of chargers: status of pumps: port and

starboard side exhaust gas temperature

• Twin guest cabin (starboard side) • Main galley

Phonetech com

Wheel house

Owner's cabin

Main saloon

· Cigar lounge

Engine room

Beach club

Elevator

VIP cabin

AMI control panel

Mast area equipped with radars, satellite antenna, horn, wind speed, navigation

lights, lightening arrester, horn, search

light fwd and aft Camera monitoring system (pan/tilt/zoom)

5 areas: 1@ sundeck 1@ main deck aft

cockpit and 2@ engine room, 1@ main deck port side gunwale, 1@ main deck

starboard side gunwale Night vision camera monitoring system

nication system

Navigation lights according to the

international regulations Navigation lights (red and green)

Magnetic compass

Water speed display

3 x portable VHE radio

Twin guest cabin (starboard side)

Steren ceiling sneaker

Ipad mini 16 GB Wi-Fi

32" LED TV Digital media receiver

Blu-ray disc player Waterproof Ipod case

iPod touch 32 GB

Satellite receive

Aft Beach club

55" UHD TV

Ceiling speaker

Smart link receiver with control

Ipad mini 16 GB Wi-Fi

Waterproof Ipod case

· Ipad mini 16GB Wi-FI · Cover case for Ipad mini

Subwoofer amplifier

Ceiling speaker
 Ceiling sub woofer

Wi-Fi access point

- Ceiling speaker - Ipad mini 16GB Wi-Fi

Wi-Fi access point

- Ceiling speaker - Ipad mini 16GB Wi-Fi

- 65" 3D LED screen

Ceiling subwoofer

Wi-Fi access point

- Subwoofer amplifier

Ceiling speaker
 Ceiling subwoofe

Owner's cabin

Ceiling speaker

65" 3D LED screer

Subwoofer amplifier

Ceiling subwoofer Ipad mini 16GB Wi-Fi

Wi-Fi access point

deck)

Ceiling speaker

32" Mirror TV

Ceiling speaker

HDMI over CAT6 Receiver

Security sleeve for Ipad mini

Table top mount and charger

Smart link receiver with control

Flat mount kit for zoneflex

Owner's Bathroom (Mair

HDMI over CAT6 Receiver

HDMI sender over single CAT6 Transmitter HDMI Extender over single CAT6

Ipad mini 16GB Wi-Fi

HDMI over CAT6 Receiver

HDMI Extender over single CAT6

Security sleeve for Ipad mini Tablet mount and charger

Main deck aft cocknit

HDMI over CAT6 Receive

Smart link receiver with control

HDMI sender over single CAT6 Transmitter

Ceiling speaker

Subwoofer amplifier

Cover case for Ipad mini

Smart link receiver with control

Cover case for Inad mini

Flat mount kit for Zoneflex

Smart link receiver with control

Cigar Lounge

LED TV

Main galley

Inad mini 16 GB Wi-Fi

7.2 Ch AV receiver Security sleeve for Ipad mini

Table top mount and charger
 Smart link receiver with control

- 46" F8000 Smart Evolution 3D full HD

Bow seating area

Ceiling speal

VIP cabin - 55" UHD TV

Crew galley

o Cover case for Ipad mini

- Smart link receiver with control

40" Smart Evolution 3d Full HD LED TV

HDMI sender over single CAT6 Transmitter

HDMI Extender over single CAT6

Upper deck Captain's cabin

32" LED TV

55″ LED TV

Ceiling speaker

Subwoofer Amplifier

Stereo ceiling speake

Ipad mini 16 GB Wi-Fi

Cover case for Ipad mini

Flat mount kit for Zoneflex

Smart link receiver with control
 Wi-Fi access point

Upper deck: Panoramic Saloon

• Ceiling Subwoofer • Smart link receiver with control

HDMI Extender over single CAT6

Ipad mini 16 GB Wi-Fi

· Ceiling speaker · Ipad mini 16GB Wi-Fi

Main Head End

nlatform

Digital media receiver

Audio / Video network server

4-channel HDMI input card

Smartlink 4-port output module

Savant Da Vinci Software license

Pro Redundant
 Pro Host Surface Shelf with cover

7.2 Ch AV Reveiver

• Av Matrix switcher • Infrared (ir) Emitter

HD live media plaver

Satellite receiver

Smart control 8

24 ports switch

48 ports switch

Router Firewall

4TB Hard Drive

Smart wireless LAN controller

- Addressable RS-422485/ To RS-232 converter

Dual Low Voltage Relay Module
 Smart lighting controller

Remote Monitoring & management

Modem/Router Boot Sequence PDU

Axs System for Millwork and In-wall

All tanks provided with manholes, fill

Fuel filters for engines and generators
MIB 303 fuel filtration system
Electric fuel transfer pump 380 Vac,

Emergency manual fuel transfer pump
Isolation valves to fuel manifold
Fuel fillers on port and starboard side deck

Fuel lines are made of stainless steel/hoses

Fuel pipe connections to engines/ generators by flexible hoses/stainless

Electric fuel transfer pump 24 Vdc

pipes, ventilation pipes, and connection

Smart-LIPS RT 6000VA 230V

Smart-ups Rt 19" Rail kit

hardware Monitoring devices

Power meter

Sensor

Fuel system

3-phase

steel pipes

FRP fuel tanks

pipes to manifold Fuel shutoff valve

Four Module Enclose Surface Mount Lid

Brush panel

Patch panel

Brush panel

Patch panel

Infrared (ir) Emitter

Desktop computer

Waterproof Ipad mini case

Smart link receiver with control

8-Channel multi-room amplifier

Analog audio input card
 16-Channel digital audio power amplifier

Stereo preamp output card with audio

Smart audio 12-zone distributed audio

· Blu-Ray audio / video network player • 1-year limited warranty extension per Player

Sun deck - 65" LED TV

Cover case for Ipad mini

• Wi-Fi access point • Flat mount kit for Zoneflex

1x2 HDMI Distribution Amplifier/Splitter

HDMI bistributori Amptiteri sputteri
 HDMI over CAT6 Receiver
 HDMI sender over single CAT6 Transmitter

station Upper deck starboard side docking station controls: Engine control switches Bow thruster joystick Engine throttle n switch

Electrical system

- Electrical system of the boat is 3-phase, 380415/ V, 50 Hz (limiting fluctuations in shore power voltage to +/- 4%)
 Main power supplied to yacht by two generators (125 kW)
- Backup generator 16 kW
 60 kW shore power transformer frequency
- inverter • 2 x 380415/ V, 50 Hz, 3-phase, 100A dockside connection with cable master
- system Power management and load sharing
- protection system 2 x 12 V 270 Ab batteries for port side
- engine 2 x 12 V, 270 Ah batteries for starboard
- side engine
 2 x 12V, 100Ah batteries for port side
- 2 x 12 V, 100 Ah batteries for starboard
- side generator 2 x 12 V. 100 Ah batteries for backup generator • 2 x 12 V, 200 Ah batteries for service

2 x 12 V, 200 An batteries for service
2 x 12 V, 270 Ah batteries for machinery
2 x 12 V, 200 Ah batteries for emergency

• 2 x 12 V, 100 Ah batteries for GMDSS

Batteries are charged by six battery

100 A. 24 V battery charger for service and

machinery batteries 100 A, 24 V battery charger for port and

starboard engine batteries 80 A, 24 V battery charger for emergency

30 A, 24 V battery charger for generator

batteries 30 A, 24 V, battery charger for backup

generator batteries 30 A, 24 V, battery charger for GMDSS

· Main switch board system equipped with

380415/ V panel is equipped with the

following apparatus for each generator Volt meter with select switch

Ampere meter with current transformers

Ampere meter with current transformers

Voltmeter for general service battery Voltmeter with change over switch for the

Ampere meter
 Outgoing circuits protected by circuit

Protection to the phase line sequence

220 VAC power outlets in all cabins

· 2 x electric fans for the engine room

venting system • 2 x electric blowers for the garage

Under water lights all around

2 x 26" Navigation displays

26" ECDIS display 2 x GS 95 display

2 x 10 kW radars

GMDSS A3 station

Autopilot control display

Echo sounder display

Navigation system • Navigation equipments as follows

Air extraction system for all bathrooms

Tank sentry system for all tanks
Emergency lighting in all areas

and short circuit protections

Frequency indicator

Watt meter

Signal light on

Signal light alarm

Signal light disconnect

Phase sequence meter Signal light connect

Signal light disconnect

For 24 V system:

breakers

Signal light shore energized

engine starting batteries

For shore connections: - Volt meter with select switch

magnetic contactors, overload protections

bank

batteries

chargers

batteries

batteries

Bilge system

High water level alarm system for each Automatic submersible bilge pumps to be

- fitted in each water tight compartment Fire and bilge line manifold system
- Electric pump with bypass valves for fire bilge purpose
- Hand operated diaphragm pump with bypass valves for suction of the bilges Bilge lines are made of CuNiEer/stainless teel/flevible boses

Fire and safety system

- · Electric pumps with bypass valves for
- firefighting purpose Electric pump for fire/bilge purpose
- Fire alarms connected with sensors placed in various area of the yacht
 Portable dry powder fire extinguishers
- in all areas
 Fire extinguishing system for the engine
- Fuel shutoff valve
 Fire lines are made of CuNiFer/stainless
- steel pipes

Power and drive system

· Power assisted servo hydraulic steering

- system Hydraulic bow thruster 130 br
- Trac 640 stabilizer system
 2 x propellers, 5-bladed, AB2 material
- 2 x bronze P-brackets
- 2 x bronze rudders
- · 2 x duplex steel tail shafts Seawater strainers for main engines/
- generators
- Cathodic protection provided by zince

Black and grey water system

- FRP black water tank
- FRP grey water tank
- Waste water treatment system Tank level indication and alarm monitoring
- system Overboard discharge on side deck
- Black and grey water pumps works on automatically/manually
- Black and grey water pumps on 380415/
- V, 3-phase
 Plumbing lines are made of uPVC pipes/ flexible boses
- Electric toilets

Fresh water system

- FRP fresh water tank
 2 x 380 VAC fresh water pump
- Pressurized hot and cold water system
- · 4 x electric water heaters for hot water (each capacity 200 l)
- 3 x 220 VAC circulation pumps for hot
- Filling and ventilations to side deck
- Dock connection for shore water supply on aft swimming platform with pres reducer
- One handheld shower with hot and cold water supply on swimming platform
- · Anchor wash down system with fresh
- wate Wind screen wipers with fresh wate
- washing system 2 x water makers 1,800 gal/day, 380415/ V, 3 phase, 50 Hz for fresh water
- Inline filters for fresh water system

Air conditioning system

- Chilled water air conditioning system with capacity 288,000 Btu
 All compressors on 380415/ V and air
- handlers on 220 VAC
 3 x sea water pumps for chillers
- 3 x chiller water pumps
- Sea valves for sea water intake · Chillers, chiller water pumps, sea water
- pumps placed in engine room
 All A/C supply and reverse plumbing lines are made of uPVC pipes
- All plumbing lines are well insulated
 A/C control switches in all areas
- Self contained A/C system for the engine room with capacity 2 x 24,000 Btu
- Sea water pump 230 Vac. 50 Hz Sea valve for sea water intake

- Self contained A/C system for the audio/ video rack with capacity 7,000 Btu Sea water pump 230 Vac, 50 Hz Sea valve for sea water intake Refrigeration system for the cold storage and freezer room
- Sea water pump Sea valve for sea water intake
- Cooling system in all open area
 o Sun deck seating area, upper deck seating area heach club

Lubricating oil changing system

- FRP fresh lube oil tank
 FRP dirty lube oil tank 2 x electric oil transfer pumps
- Manual oil change pump
 Manifold system

Appliances

 Main Galley - Fridge - Freezer Wine Cooler Ice Maker Induction Hob (90cm) Integrated Cooker Hood Combi Steam Oven Combi Oven Coffee Machine Oven (90cm) Combi Grill Tepan yaki Dishwashe Crew Lounge & Laundry Area Combi Fridge-Freeze Microwave Oven 4 zone Induction Hob Dishwashe 2 x Washer 2 x Dryer Stove Upper deck lobby Under counter Fridge Wine cooler Miscellaneous Safe Sundeck

Chest Freezer Ice maker Under counter Fridge Barbeque gril

Interior specifications Main deck

- Saloon
- Electric patio door
- Sliding door to starboard side balcony
- Sofa seats and chairs
 Sofa side tables
- Shelves on port and starboard side
- Fitted carpet Wooden flooring
- Side windows black art blinds and
- roman blinds
- Architectural lighting Lighting switches and AC sockets
- · Air conditioning
- Curtains for main saloon door

Main dining

- Dining table
 12 x dining chairs
- Wooden flooring
- Low counters on port and starboard side
 Sliding door to main lobby
- Sliding door to main galley
- Side windows with roman blinds
 Architectural lighting
- Air conditioning

Main lobby

- Side pantograph door leading to starboard side gunwale • Stairs down to lower deck guest lobby
- Stairs up to upper deck lobby
- Elevator
- Storage
 - Architectural lighting
 - Marble flooring

Dav head

- Wash basin and tap with hot and cold water supply
- Mirror Electric toilet
 - Shelves
 Marble flooring
 - Architectural lighting

 Lighting switches and AC sockets Complete set of sanitary accessories

Dining table and chairs

Stairs down to crew lounge
 Vinyl flooring

Windows with pleated blinds

Lighting switches and AC sockets

Round table with four chairs
Sofa seat and table
Side window with roman blinds

Architectural lighting
 Lighting switches and AC sockets

Vinyl flooringWater tight door to side balcony platform

Air conditioning
 Architectural lighting

main galley

Sofa seat

Dumbwaiter

Cigar lounge

Air conditioning

Owner's cabin

Large double bed

Vanity desk and stool

Sofa seat with round table

Sliding door to side balcony on the

Reading lights
 Lighting switches and AC sockets

Side window with pleated blinds

Sunward bath whirpool with bask
2 x wash basin and tap with hot and cold

Fitted carpet
 Sliding doors to owner's WIC and bathroom

Bed side tables

starboard side

Air conditioning

Owner's WIC

2 x wardrol

Loose stool

Marble flooring

Owner's bathroom

water supply

Seat in shower room

Marble flooring

Upper deck

UD lounge

Architectural lighting

ShelvesSide windows with pleated blinds

Lighting switches and AC sockets

Complete set of sanitary accessories

· Electric patio door to upper deck aft

cockpit • Sofa seats and table • Sofa side table • Round table with four chairs

Air conditioning
 Architectural lighting

Pantry

• Dumbwaiter

NicheMarble flooring

Upper deck lobby

Marble flooring

Stairs down to main lobby

Entrance door to dayhead

Entrance door to wheel house

Elevator

UD davhead

Wooden flooring
 Side windows with roman blinds

Entrance door to upper deck lobby

· Lighting switches and AC sockets

Sink with hot and cold water supply
Counter
5 x bar stools

Architectural lighting
Lighting switches and AC sockets

Mirror
 Shower room

Electric toilet

Bidet

Architectural lighting

 Lockable water tight side pantograph door leading to port side gunwale • Stainless steel sink and tap with hot and

Wash basin and tap with hot and cold

Side window with pleated blinds

Architectural lighting
 Lighting switches and AC sockets

Complete set of sanitary accessories

· Water tight doors on port and starboard

Flag storage
 Storage for life jackets and extinguishers
 Chat lighting
 Architectural lighting

Sofa side tables
Electrical distribution panel lockers

Lighting switches and AC sockets

Side window with pleated blinds

Lighting switches and AC sockets

Wash basin and tap with hot and cold

Hot and cold water shower mixture

Complete set of sanitary accessories

Entrance door to port twin guest cabin

Entrance door to starboard twin guest

Entrance door to port double guest cabin
 Entrance door to starboard double

Portholes with roman blinds and pleated

Double guest cabin (port side)

Architectural lighting
 Lighting switches and AC sockets

Entrance door to bathroom

water supply

Marble flooring

Electric toilet

Wheel house

Cantain cabin

Large double bed

Bed side tables

Vanity desk

Wardrobe

Fitted carpet

Air conditioning

Reading lights

Architectural lighting

Captain's bathroom

water supply

Electric toilet

Shower room

Lower deck

Elevator

cabin

Storage cabinets

• Fitted carpet

guest cabin

Lighting switches

Large double bed

Red side tables

Desk and stool

Loose sofa

Wardrobe

• Open shelf

blinds

Air conditioning

Reading lights

water supply

• Shelves

Electric toilet

Shower room

Large double bed
 Bed side tables

Loose sofa

Wardrobe

• Open shelf

Desk and stool

Mirror

• Bidet

Architectural lighting

Lighting switches and AC sockets
 Entrance door to bathroom

Double guest bathroom (port side) • Wash basin and tap with hot and cold

Seat in shower room
 Marble flooring
 Complete set of sanitary accessories

Porthole with pleated blinds

Architectural lighting
Lighting switches and AC sockets

Double guest cabin (starboard side)

Fitted carpet

Architectural lighting

Seat in shower room

Guest lobby • Stairs up to main lobby

Mirror

Sofa seat with table

Fitted carpet
Portholes with roman blinds and pleated

blinds

Air conditioning

water supply

Shelves

Mirror

 Electric toilet • Bidet

Shower room

2 x single beds
Pullman bed

Drawers to beds

Bed side tables

Desk with stool

Ward robe

blinds

Mirror

• Bidet

• Niche

Electric toilet

Shower area

Shower seat

Marble flooring

2 x single beds

Pullman bed

Drawers to beds

Bed side tables

Desk with stool

Air conditioning

Entrance door to ensuite

Architectural lighting

water supply

Electric toilet

 Shower area Shower seat
 Porthole with pleated blinds

 Vinvl flooring "U" shaped sofa
Foldable dining table

Marble flooring
 Architectural lighting

• Mirror

Bidet
 Niche

Porthole with roman blinds and pleated

Twin guest bathroom (starboard side)

Wash basin and tap with hot and cold

Complete set of sanitary accessories

Lighting switches and AC socket

Storage under the sofa
 Open shelves
 Portholes with pleated blinds

Lighting switches and AC sockets

Air conditioning
 Architectural lighting

Laundry area

Cold storage

s Crew lounge • Stainless steel sink and tap with hot and

Reading lights
 Lighting switches and AC sockets

· Ward robe

Fitted carpet

blinds

Fitted carpet

Air conditioning

Architectural lighting

Architectural lighting

Reading lights
 Lighting switches and AC sockets

Chuance door to bathroom
 Double guest bathroom (starboard side)
 Wash basin and tap with hot and cold

Seat in shower room
 Marble flooring
 Complete set of sanitary accessories

Complete set of samaly accessor
 Porthole with pleated blinds
 Architectural lighting
 Lighting switches and AC sockets

Twin guest cabin (port side)

Entrance door to ensuite
 Porthole with roman blinds and pleated

Reading lights
 Lighting switches and AC sockets

Twin guest bathroom (port side)

Wash basin and tap with hot and cold water supply

Porthole with pleated blinds
 Complete set of sanitary accessories

Architectural lighting
 Lighting switches and AC sockets

Twin guest cabin (starboard side)

Entrance door to bathroom

Freezer room

Linen storage

• Vinyl flooring

 Wardrobe Vanity with stool

• Onen shelf Storage
 Vinyl flooring

Air conditioning

g e | 26

supply

Electric toilet
 Mirror

Open shelves

Storage cabinet

Niche in shower room

2 x single bunk beds

Pullman bed

Vanity with stool

Wardrobe

Open shelf

Storage

Shower room

Architectural lighting
 Reading lights

(rew bathroom (port side) Sink and tap with hot and cold water

Air conditioning

Crew cabin 1 (nort side)

Porthole with pleated blinds
 Entrance door to ensuite

Lighting switches and AC sockets
 V20160805_Rev 02_Displacement P a

Complete set of sanitary accessories

Architectural lighting
 Lighting switches and AC sockets
Crew cabin 2 (starboard side)

Vinyl flooring
 Porthole with pleated blinds

Reading lights
 Lighting switches and AC sockets

· Sink and tap with hot and cold water

 Complete set of sanitary accessories Architectural lighting
 Lighting switches and AC sockets

V20160805_Rev 02_Displacement P a

Lighting switches and AC sockets Crew bathroom (port side)
 Sink and tap with hot and cold water

Complete set of sanitary accessories
 Architectural lighting
 Lighting switches and AC sockets

Reading lights
 Lighting switches and AC sockets
Crew bathroom (starboard side)
 Sink and tap with hot and cold water

 Complete set of sanitary accessories Architectural lighting
 Lighting switches and AC sockets

177

(rew cabin 04 (starboard side)

2 x single bunk beds

Vinyl flooring
 Entrance door to ensuite

Air conditioning

supply • Electric toilet

Storage cabinet

Mirror

• Showe

Architectural lighting

Wardrobe

Crew bathroom (starboard side)

Entrance door to ensuite

Air conditioning
 Architectural lighting

supply • Electric toilet

Mirror
 Open shelves

Storage cabinet
 Shower room
 Niche in shower room

g e | 27 Crew cabin 03 (port side)

Vinyl flooring
 Entrance door to ensuite

Air conditioning

Reading lights

supply • Electric toilet

Storage cabinet

Mirror

• Showe

Architectural lighting

• 2 x single bunk beds

Wardrobe

2 x single bunk beds
 Pullman bed

cold water supply Counter
 Overhear lockers



P.O. Box 666, Sheikh Khalifa Bin Zayed Street, Ajman, United Arab Emirates T. +971 6 7406060, F. +971 6 7406062, gci@gulfcraftinc.com

www.gulfcraftinc.com

www.majesty-yachts.com

V 03. 2017

 Λ

Pictures in this catalogue may be taken from different vessels of the same type for example purpose only. Performance estimates are given in good faith, but are in no way guaranteed. Dirt on the hull, damage to the propellers, external water and air temperatures and added weight, fuel and water carried can all adversely affect performance. For these and other reasons we can give no performance guarantees. Data and characteristics are not binding: details, colors, descriptions and illustrations are for information purpose only. The drawings and pictures may include specific equipment or modifications which are not part of the standard specifications of the vessel. Standard specifications may be defined differently in different sales territories. Gulf Craft Inc. reserves the right to make any changes in specifications or equipment without prior notice. In case on any inconsistencies between specification sheet, product catalogue and price list, the price list prevails. Customers are recommended to contact one of our sales representatives to reconfirm standard and optional features on the vessels.



SETTING NEW STANDARDS OF LUXURY

